Arkansas State Highway and Transportation Department



Asphalt Pavement Association
Airport Holiday Inn
Wednesday, January 7, 2015

Arkansas Highway Commission







Department Staff

Scott E. Bennett -

Lorie H. Tudor -

Emanuel Banks -

Kevin Thornton -

Michael Fugett -

Tony Sullivan -

Rita Looney -

Larry Dickerson -

Mike Sebren -

Joe Sartini -

Crystal Woods -

Ron Burks -

Randy Ort -

Director of Highways and Transportation

Deputy Director/Chief Operating Officer

Deputy Director and Chief Engineer

Assistant Chief Engineer-Planning

Assistant Chief Engineer-Design

Assistant Chief Engineer-Operations

Chief Legal Counsel

- Chief Fiscal Officer

State Construction Engineer

State Maintenance Engineer

Division Head, Human Resources

- Chief, Highway Police

Ort - Public Information Officer

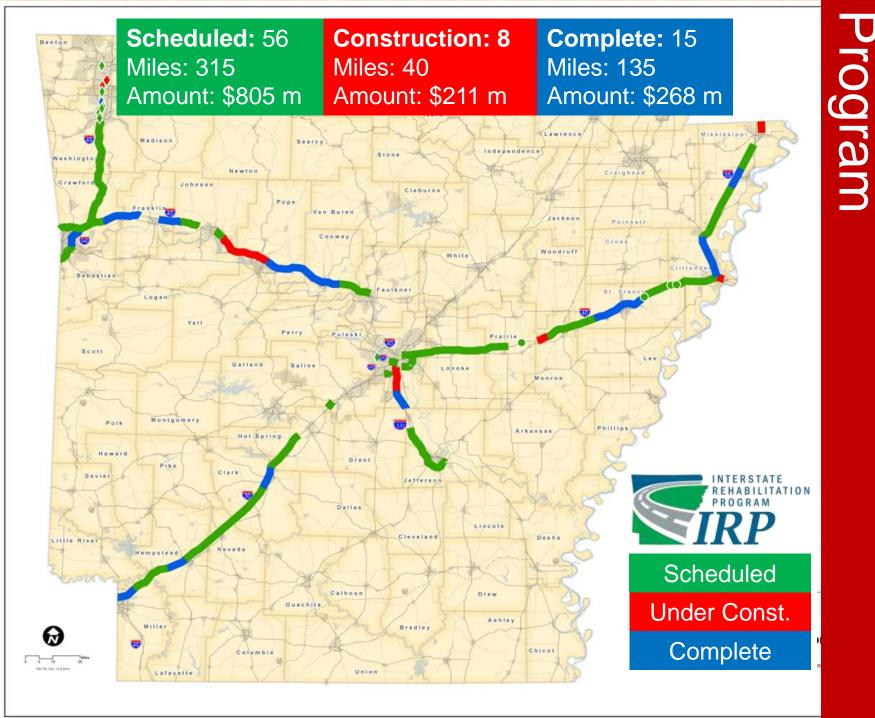




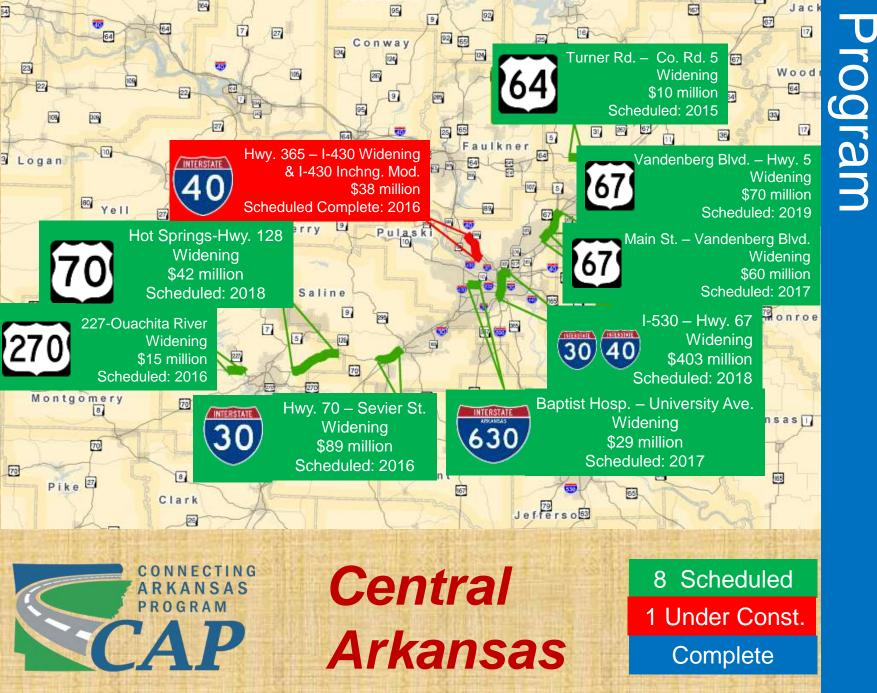








Barres ARKANSAS PROGRAM 32 Scheduled 3 Under Const. 0 Complete







Northwest Arkansas

10 Scheduled

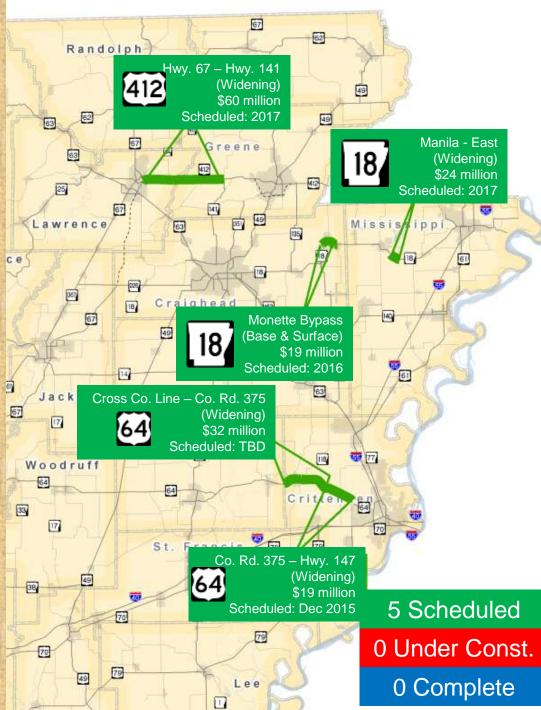
2 Under Const.

0 Complete

Northeast Arkansas







CONNECTING ARKANSAS PROGRAM

South Arkansas

9 Scheduled


0 Under Const.


0 Complete



"It was the best of times, it was the worst of times, ..."

-A Tale of Two Cities
Charles Dickens





Needs vs. Revenue





Total = 630 miles 3.8%





Challenges

- >12th largest system in the country
- >44th in highway revenue per mile.
- >\$20.4 billion in needs

>\$3.6 billion in available revenue



Arkansas Travel Trends

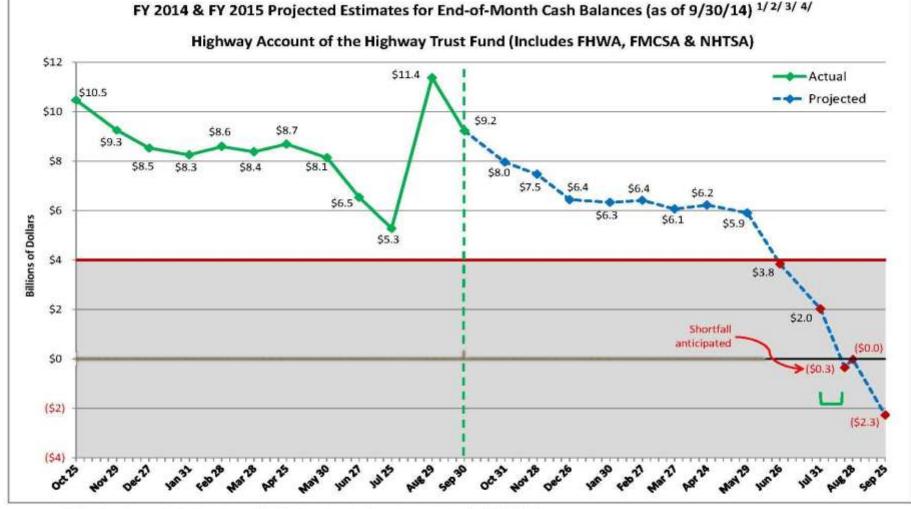
2007-2013

	2007	2013	Difference
Gas & diesel Consumption	2.087	2.001	86
	billion	billion	million
Gas & diesel	\$454	\$400	\$54
Revenue	million	million	million
Miles	32.4	33.5	1.1 billion
Traveled	billion	billion	

Federal Legislation



- Moving Ahead for Progress in the 21st Century (MAP-21)
 - Expired September 30, 2014
- Highway and Transportation Funding Act of 2014
 - Shores up the HTF through May 2015 with \$11 billion



^{1/} Graph reflects actual data through 9/30/14 and end-of-month projections for FY 2015.

Source: FHWA

^{2/} Total receipt and outlay projections are based on FY 2015 Mid-Session Review assumptions. Projected monthly receipt and outlay rates are based on historic averages.

^{3/} Range of anticipated shortfall: Green brackets denote the estimated window of when the anticipated shortfall will occur.

^{4/} The shaded area represents when the Highway Account balance drops below \$4 billion, at which point cash management procedures may become necessary.



Revenue Proposals



- Reissue Bonds for a New Interstate
 Reburn Program
- Tempo de-Half Cent General Sales Tax to provide Year Construction Program
- ✓ State PR Jugram for Cities
- Transfer Sales Tax on New and Used Vehicles, Auto Repair Parts and Services, Tires and Batteries





ArkansasHighways.com Litter Hotline 866-811-1222



