Arkansas State Highway and Transportation Department



Arkansas State Chamber of Commerce
Business 101
Wednesday, January 7, 2015

AHTD Quick Facts

- 3rd Largest State Agency (3,634 employees)
- Maintain 16,416 miles of highway and 7,335 bridges
- Central Offices in Little Rock; 10 Districts Statewide
- <u>Mission</u>: Provide a safe, efficient, aesthetically pleasing and environmentally sound intermodal transportation system for the user.



Highway Districts



Other Programs/Activities

State Aid Programs for Cities and Counties
Game & Fish Roads
State Park Roads
Institutional Roads
Airport Access Roads
Welcome Centers & Rest Areas
Arkansas Recreational Trails
Transportation Alternatives Program





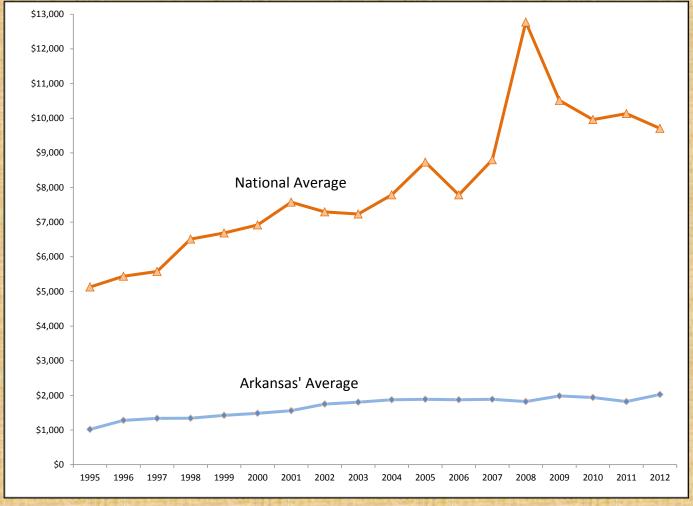
Other Programs/Activities

Arkansas Commercial Truck Safety and Education Program
Historic Bridge Program
Adopt-A-Highway Program
Litter Hotline
Public Transportation Programs
Wildflower Program
Research Grants to State Universities
Scholarships for Engineering Students





AHTD Administrative Costs Per Mile



National Average = \$9,705/mile

Surrounding States' Average = \$4,905/mile

Arkansas = \$2,024/mile

Arkansas' Rank = 48th



Employment Levels

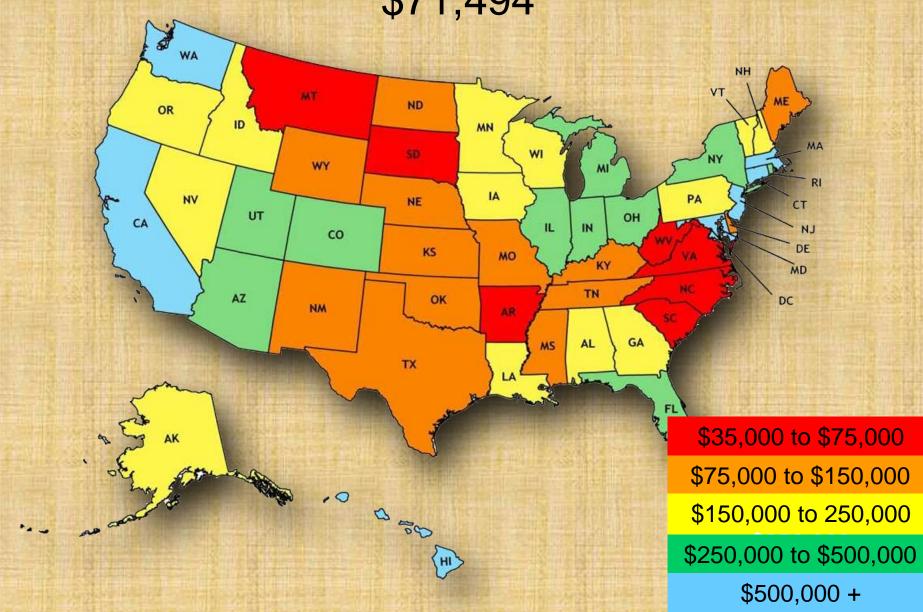
Year	Employees		
2014	3,634		
2002	3,801		
1992	4,016		
1982	3,770		
1972	3,892		
1965	3,620		





Arkansas ranks 12th in number of miles 16,416 miles WA MT ND OR ID MN WI SD WY IA NV NE UT OH CA IL LN co DE KS MD TN AZ OK DC NM AR GA AL MS 0 to 8,000 8000 to 12,000 10 0 50 12,000 to 16,000 16,000 to 20,000 20,000 +

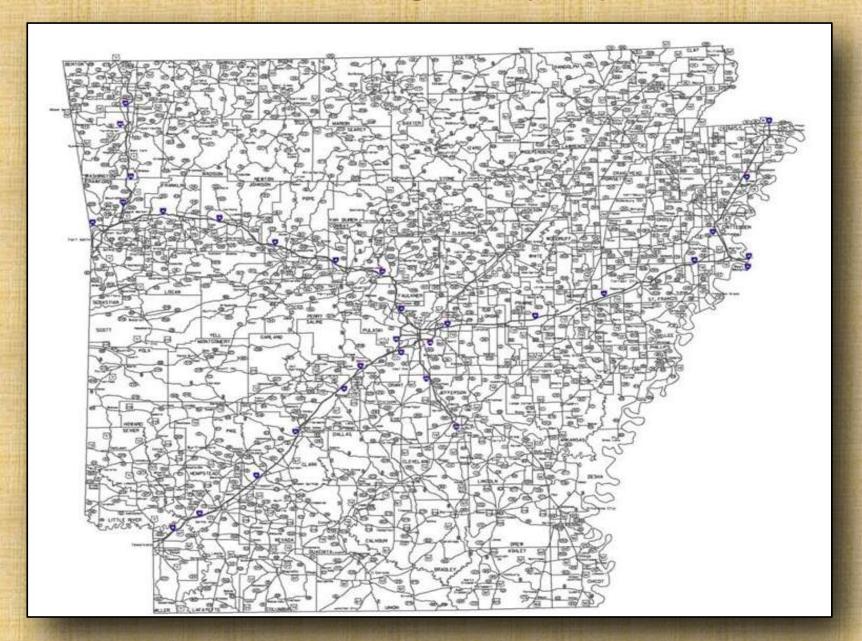
Arkansas ranks 44th in revenue per mile \$71,494



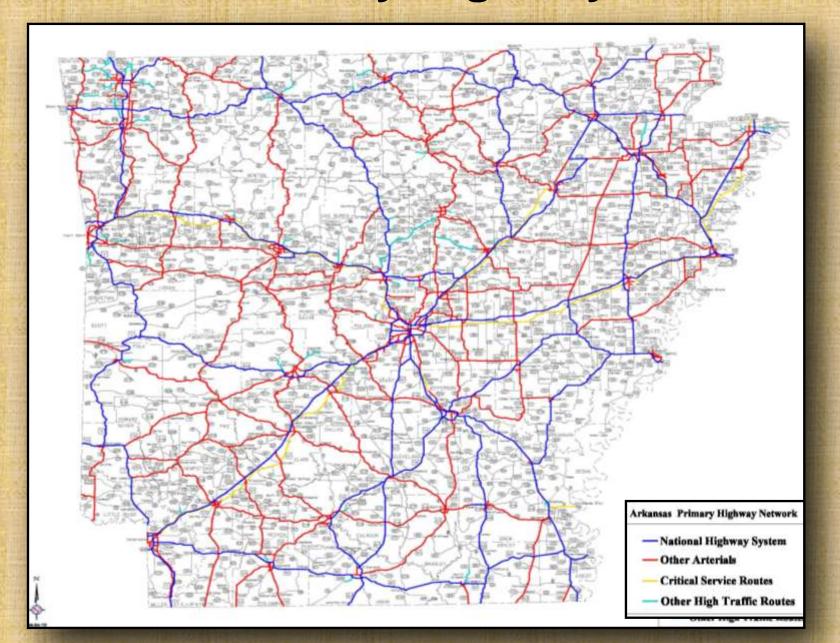
State Highway Systems

State	Mileage		
Arkansas	16,416		
Illinois	16,161		
California	15,225		
New York	15,033		
Tennessee	13,793		
Florida	12,084		

Arkansas Highway System



Arkansas Primary Highway Network





Challenges

➤ 12th largest system in the country

- >44th in highway revenue per mile.
- >\$20.4 billion in needs

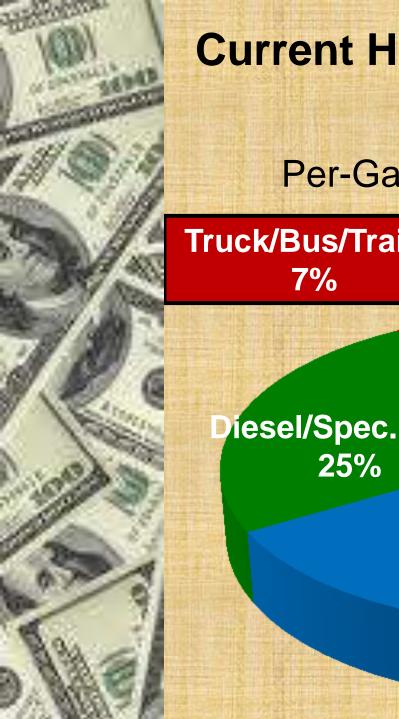
>\$3.6 billion in available revenue



Improvements vs. Revenues 10 Year Projection

(x \$1 million) (Revenue and Needs are in 2014 Dollars)				
ESTIMATED FEDERAL-AID AND STATE REVENUE	\$	3,555		
NEEDS		AMOUNT		
PAVEMENT	\$	3,060		
BRIDGES	\$	1,102		
CAPACITY	\$	2,880		
SAFETY	\$	700		
EQUIPMENT	\$	180		
FACILITIES	\$	62		
ITS	\$	27		
SUB-TOTAL \$ 8,011				
CAPITAL IMPROVEMENT		AMOUNT		
FOUR LANE GRID SYSTEM	\$	11,300		
NEW LOCATION / NEW OR MODIFIED INTERCHANGES	\$	820		
OTHER MAJOR WIDENING	\$	230		
SUB-TOTAL	\$	12,350		
GRAND TOTAL		20,361		
SHORTFALL		(16,806)		





Current Highway Funding Sources Federal

Per-Gallon Motor Fuel Tax – 91%

Truck/Bus/Trailer

Tires 1.0% **Heavy Vehicle Tax** 0.1%

7%

Diesel/Spec. Fuels

Gasoline 66%



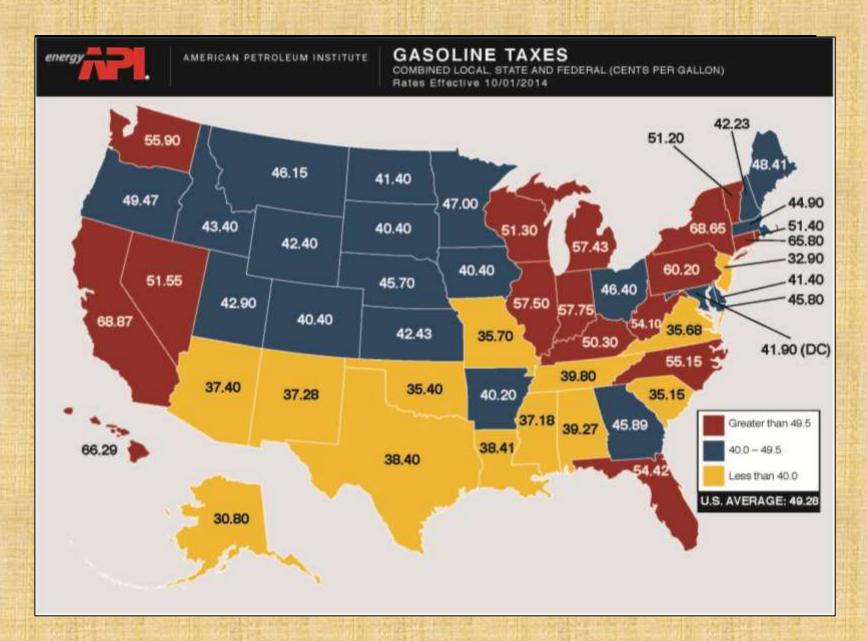
Current Hwy. Funding Sources

State

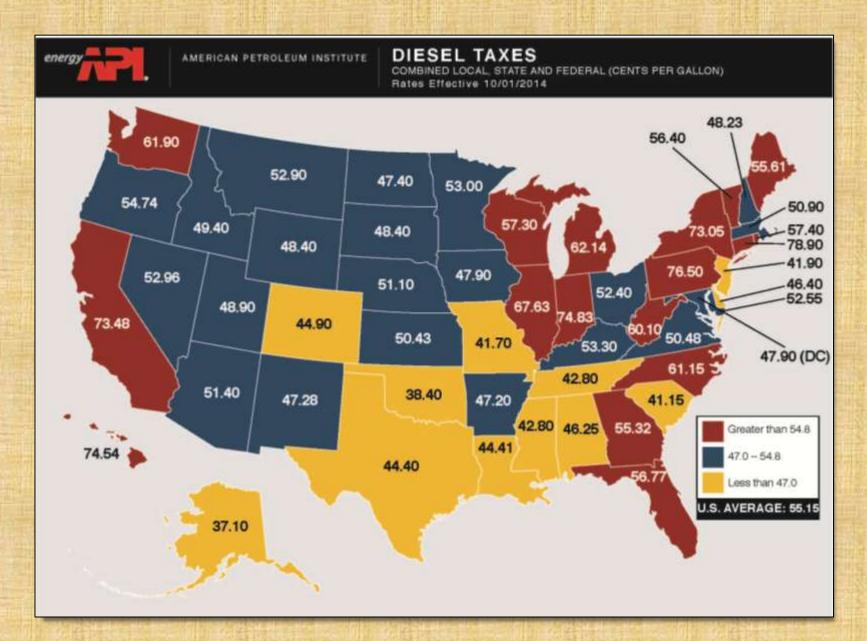
Per-Gallon Motor Fuel Taxes
Vehicle Registration Fees
License/Permit/Inspection Fees
Severance Taxes
Temporary Sales Tax Increase



State and Federal Gasoline Taxes



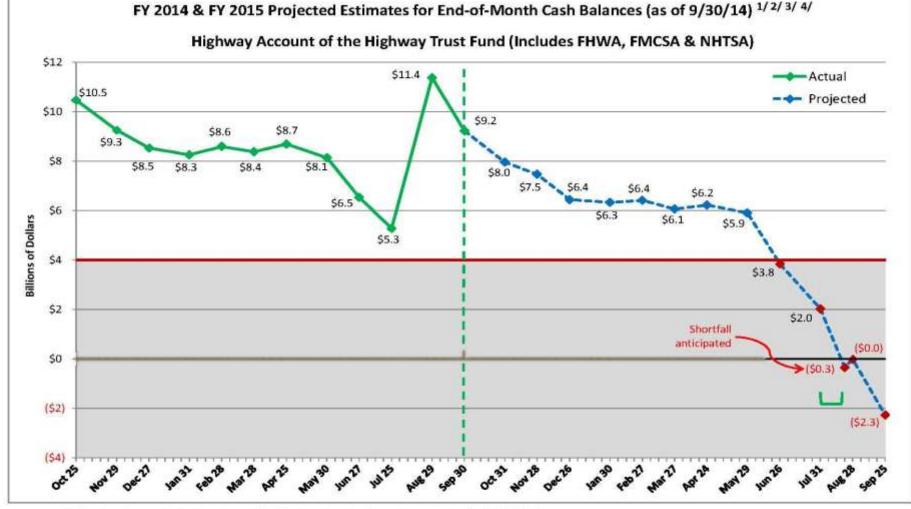
State and Federal Diesel Taxes



Federal Legislation



- Moving Ahead for Progress in the 21st Century (MAP-21)
 - Expired September 30, 2014
- Highway and Transportation Funding Act of 2014
 - Shores up the HTF through May 2015 with \$11 billion



^{1/} Graph reflects actual data through 9/30/14 and end-of-month projections for FY 2015.

Source: FHWA

^{2/} Total receipt and outlay projections are based on FY 2015 Mid-Session Review assumptions. Projected monthly receipt and outlay rates are based on historic averages.

^{3/} Range of anticipated shortfall: Green brackets denote the estimated window of when the anticipated shortfall will occur.

^{4/} The shaded area represents when the Highway Account balance drops below \$4 billion, at which point cash management procedures may become necessary.





Revenue Proposals



- Reissue GARVEE Bonds for a New Interstate Rehabilitation Program
- Temporary One-Half Cent General Sales Tax to Fund a Multi-Year Construction Program
- State Aid Program for Cities
- Transfer Sales Tax on New and Used Vehicles, Auto Repair Parts and Services, Tires and Batteries

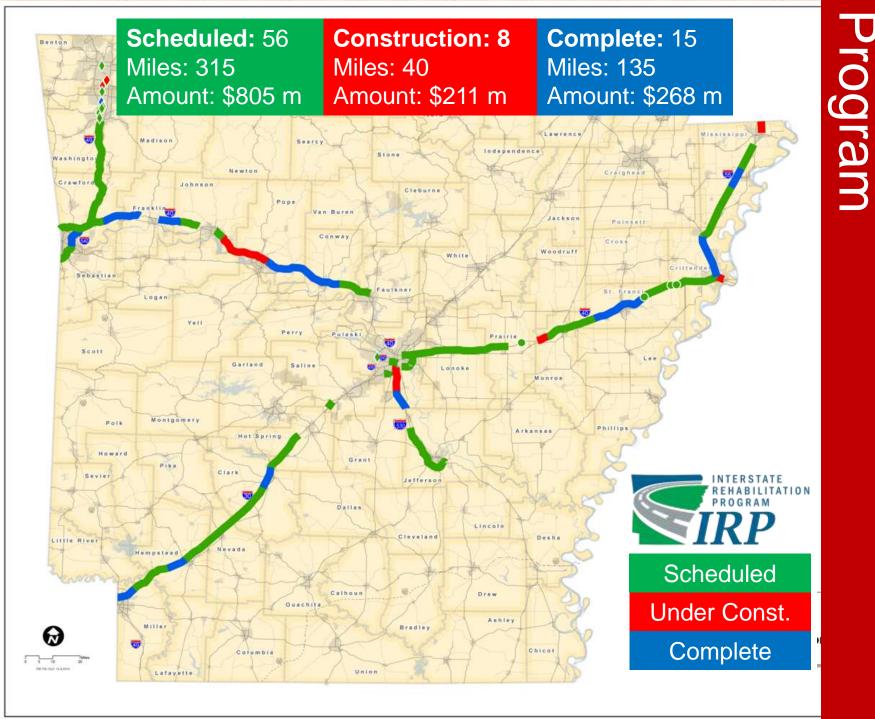












Barres 32 Scheduled 3 Under Const. 0 Complete

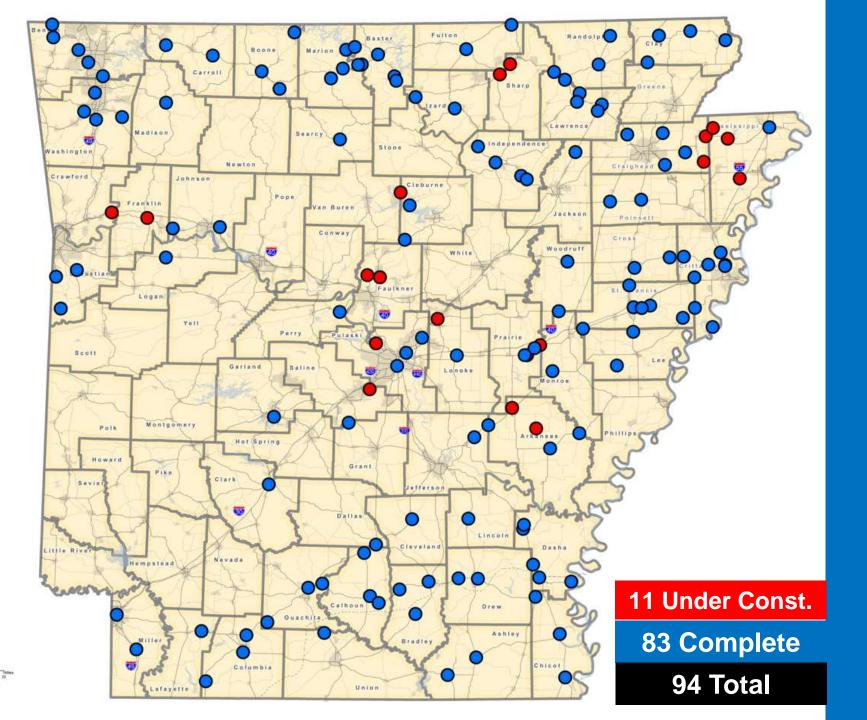


Revenue Proposals



State Aid Program for Cities

- Dedicate 1¢ Per Gallon of Existing Motor Fuel Tax
- Similar to County Aid Program
- Funds Distributed by 9-Member Panel
- Passed in 2011; Triggered by Issue #1 Vote





Revenue Proposals



- Reissue Bonds for a New Interstate
 Reburn Program
- Tempo de-Half Cent General Sales Tax to provide Year Construction Program
- ✓ State PR Jugram for Cities
- Transfer Sales Tax on New and Used Vehicles, Auto Repair Parts and Services, Tires and Batteries



"....70% of our highway, road and street funding comes from a consumption based tax, while it is a national goal to reduce consumption. The trend... is simply a losing proposition.

We're moving backward."



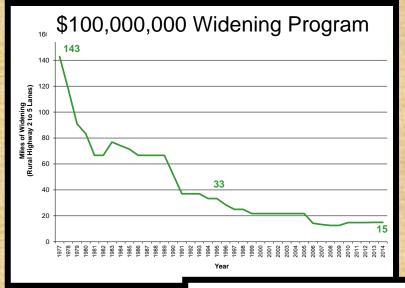


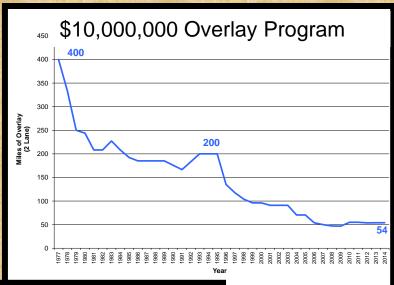
Arkansas Travel Trends

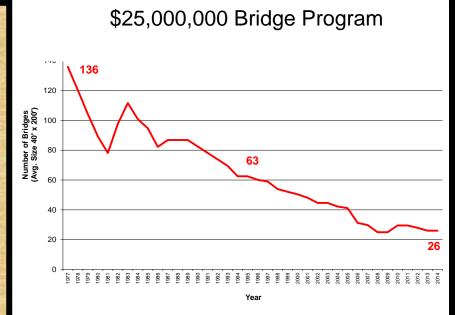
2007-2013

	2007	2013	Difference
Gas & diesel Consumption	2.087	2.001	86
	billion	billion	million
Gas & diesel	\$454	\$400	\$54
Revenue	million	million	million
Miles	32.4	33.5	1.1 billion
Traveled	billion	billion	

Challenges

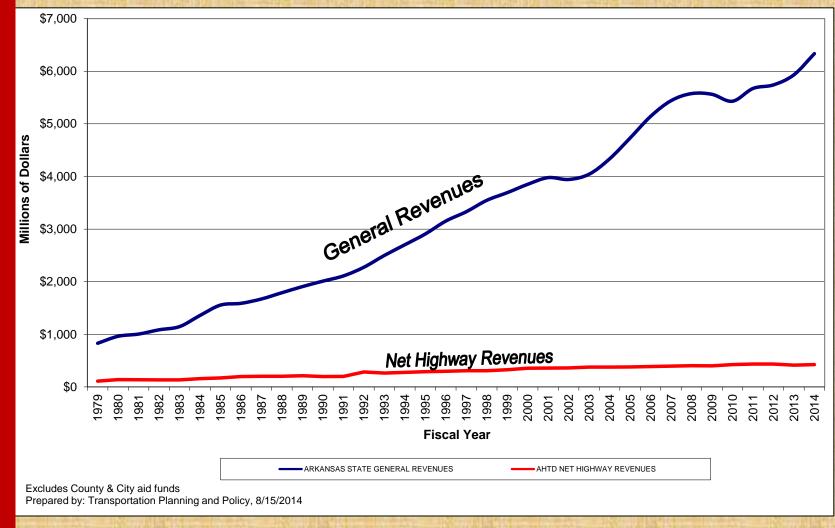








State General Revenues vs. AHTD Net Highway Revenues









ArkansasHighways.com Litter Hotline 866-811-1222



