Arkansas State Highway Commission Meeting

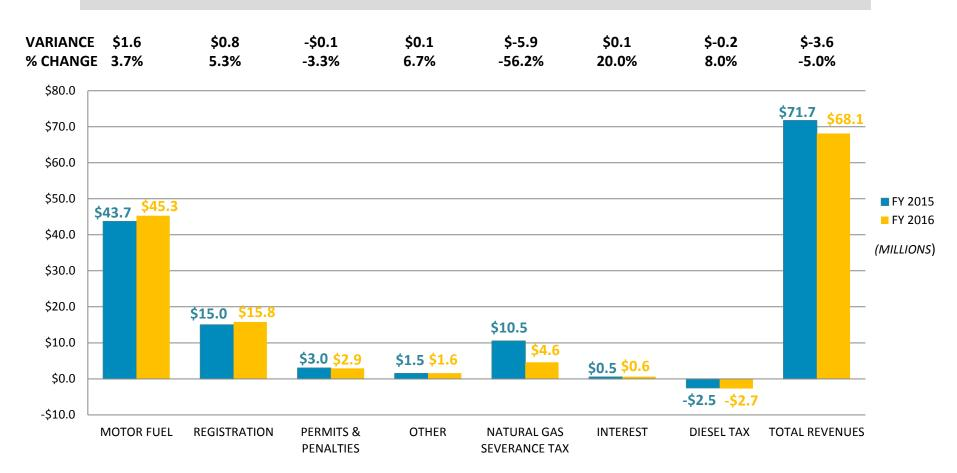
Wednesday, October 14, 2015

Meeting Minutes
September 2, 2015

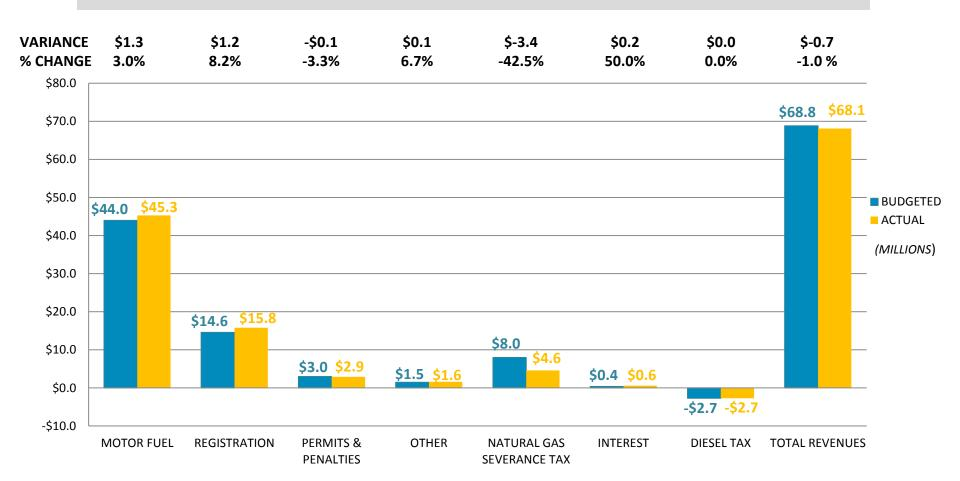
Consideration of Minute Orders

State Highway Revenue Update

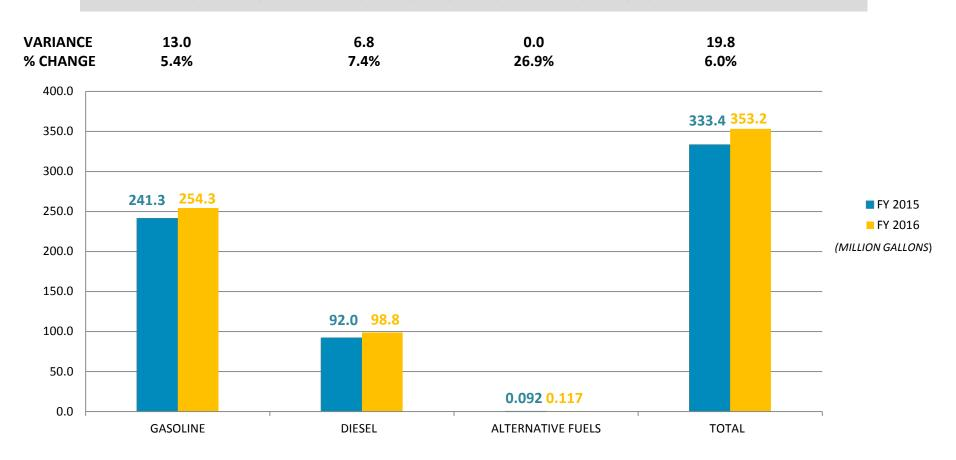
AUGUST 2015-2016 REVENUE



FY 2016 BUDGETED VS. ACTUAL - AUGUST



AUGUST 2015-2016 FUEL CONSUMPTION





Arkansas Fuel Consumption

Rolling 12-month Comparison

Fuel	Previous 12 Months (millions)	Current 12 Months (millions)	Variance
Gasoline	1,376,917,339	1,417,213,936	2.93%
Diesel	593,455,690	606,883,357	2.26%
Alternative	935,133	1,050,906	12.38%
Total	1,971,308,162	2,025,148,199	2.73%

State Fiscal Year 2016 Sales Tax

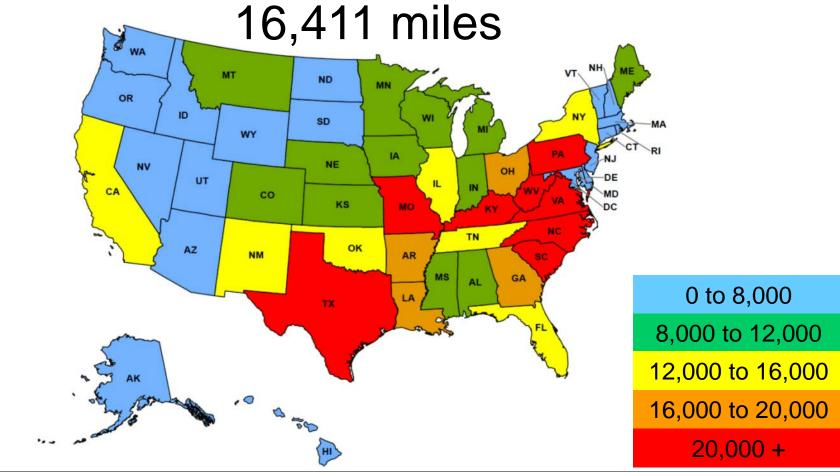
Mon	Projected Net	Actual Receipts	Variance	Monthly Variance	Annual Variance
Jul	13,930,000	14,527,703	597,703	4.29%	4.29%
Aug	14,280,000	14,887,997	607,997	4.26%	4.27%
Sept	14,140,000	14,949,174	809,174	5.72%	4.76%
Oct	14,140,000				
Nov	13,720,000				
Dec	14,210,000				
Jan	15,050,000				
Feb	13,300,000				
Mar	14,140,000				
Apr	14,490,000				
May	13,930,000				
Jun	14,350,000				
Total	169,680,000	44,364,875	2,014,875		

Half-Cent Sales Tax Projected vs Actual

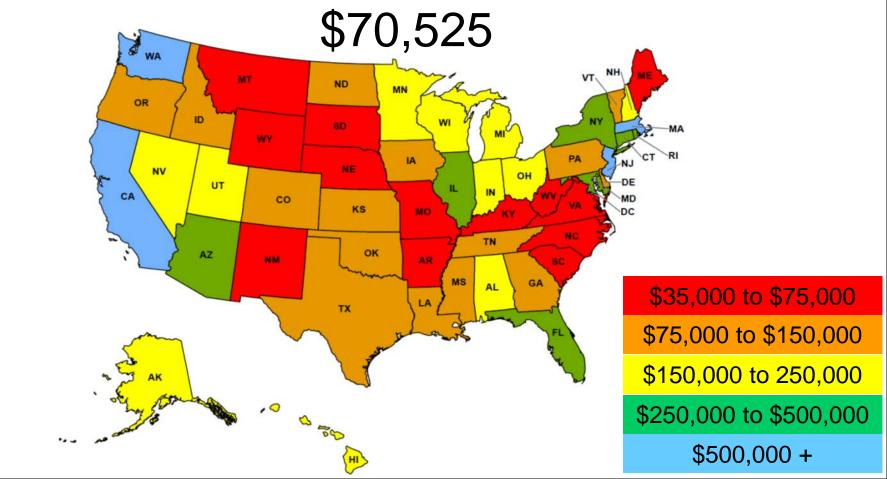
Projected Net	Actual Receipts	Variance	Percent Variance
\$ 360,850,000	\$361,066,931	\$216,931	0.06%



Arkansas ranks 12th in number of miles at



Arkansas ranks 40th in revenue per mile at



State	Centerline Miles	% Difference
TX	80,323	389%
MO	33,887	106%
LA	16,689	2%
AR	16,411	
IL	15,986	(3%)
CA	15,104	(8%)
NY	15,034	(8%)
TN	13,899	(15%)
OK	12,265	(25%)
FL	12,099	(26%)
MS	10,899	(34%)
Arkansas' National Rank	12th	

State	Centerline Miles	Lane Miles	% Diff.	Population	% Diff.
TX	80,323	195,245	409%	26,450,000	794%
MO	33,887	76,277	99%	6,040,000	104%
LA	16,689	39,340	3%	4,630,000	56%
AR	16,411	38,357		2,960,000	
IL	15,986	42,176	10%	12,880,000	335%
CA	15,104	51,326	34%	38,330,000	1195%
NY	15,034	38,220	(0.4%)	19,650,000	564%
TN	13,899	37,093	(3%)	6,500,000	120%
ОК	12,265	30,354	(21%)	3,850,000	30%
FL	12,099	43,357	13%	19,550,000	561%
MS	10,899	27,875	(27%)	2,990,000	1%
Arkansas' National Rank	12th	15th		32nd	

State	Centerline Miles	Licensed Drivers	% Diff.	Registered Vehicles	% Diff.
TX	80,323	15,450,000	637%	20,171,135	734%
MO	33,887	4,280,000	104%	5,820,656	141%
LA	16,689	3,280,000	56%	3,957,174	64%
AR	16,411	2,100,000		2,417,959	
IL	15,986	8,260,000	294%	10,193,438	322%
CA	15,104	24,390,000	1063%	28,074,977	1061%
NY	15,034	11,210,000	435%	10,674,135	341%
TN	13,899	4,610,000	120%	5,451,933	125%
OK	12,265	2,420,000	15%	3,460,012	43%
FL	12,099	13,670,000	552%	15,131,735	526%
MS	10,899	1,970,000	(6%)	2,073,535	(14%)
Arkansas' National Rank	12th	31st		32nd	

State	Centerline Miles	Daily Vehicle Miles Traveled (x 1,000)	% Diff.	Gasoline Tax Cents/Gallon	% Diff.	Gasoline Consumption (x 1,000 gallons)	% Diff.
TX	80,323	492,008	623%	20.00	(7%)	12,603,426	811%
МО	33,887	128,538	89%	17.00	(21%)	3,026,034	119%
LA	16,689	102,259	50%	20.00	(7%)	2,266,900	64%
AR	16,411	68,087		21.50		1,383,368	
IL	15,986	156,821	130%	19.00	(12%)	4,586,765	232%
CA	15,104	488,423	617%	39.50	84%	14,532,944	951%
NY	15,034	163,099	140%	26.65	24%	5,261,919	280%
TN	13,899	136,146	100%	20.00	(7%)	3,076,570	122%
ок	12,265	67,377	(1%)	17.00	(21%)	1,855,267	34%
FL	12,099	287,830	323%	16.90	(21%)	8,234,404	495%
MS	10,899	63,440	(7%)	18.40	(14%)	1,594,140	15%
Arkansas' National Rank	12th	27th		29th		32nd	

State	Centerline Miles	% Difference	Revenue Per Centerline Mile	% Difference
TX	80,323	389%	\$ 132,345	88%
MO	33,887	106%	\$ 50,624	(28%)
LA	16,689	2%	\$ 144,658	105%
AR	16,411		\$ 70,525	
IL	15,986	(3%)	\$ 252,211	258%
CA	15,104	(8%)	\$ 763,264	982%
NY	15,034	(8%)	\$ 431,581	412%
TN	13,899	(15%)	\$ 101,261	44%
ОК	12,265	(25%)	\$ 127,678	81%
FL	12,099	(26%)	\$ 417,620	492%
MS	10,899	(34%)	\$ 98,595	40%
Arkansas' National Rank	12th		40th	

Federal Highway and Transit Issues

✓ MAP-21 Extension Expires October 29, 2015 No Significant Legislative Action Pending



✓ DRIVE Act - Senate

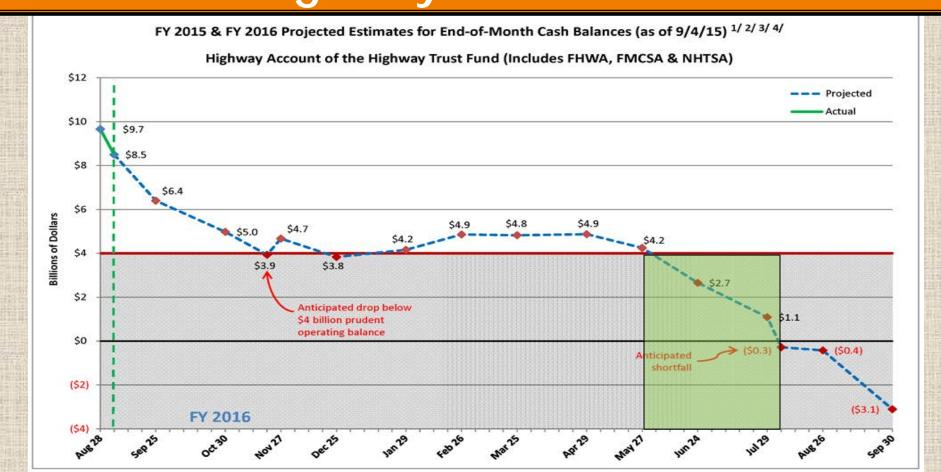


 Reauthorizes Federal Highway Program for Six Years

Provides Funding for Three Years



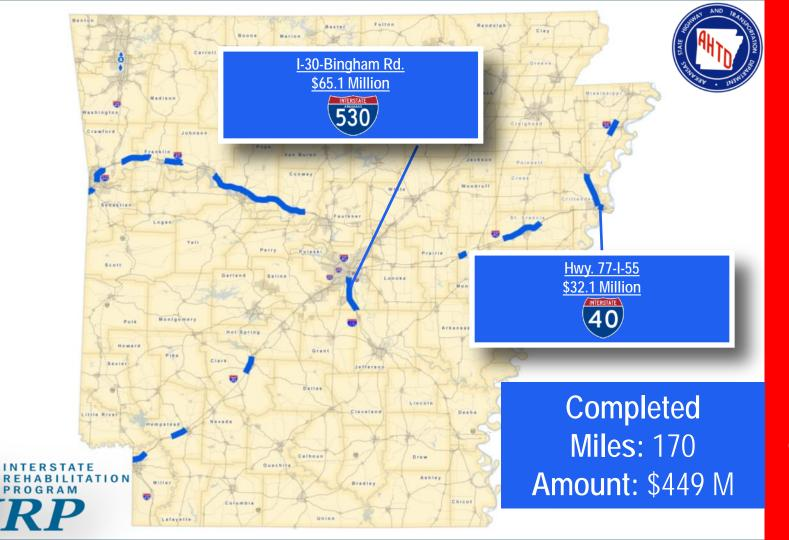
Highway Trust Fund

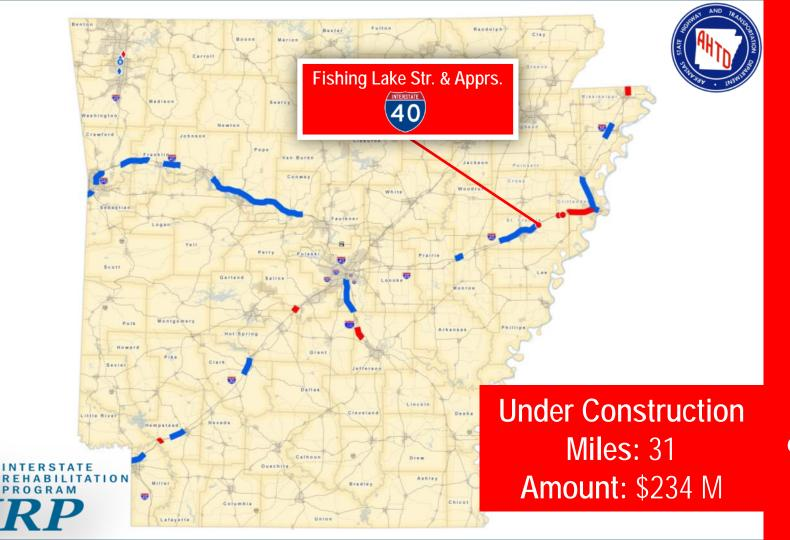


2011 Interstate Rehabilitation Program

Connecting Arkansas Program



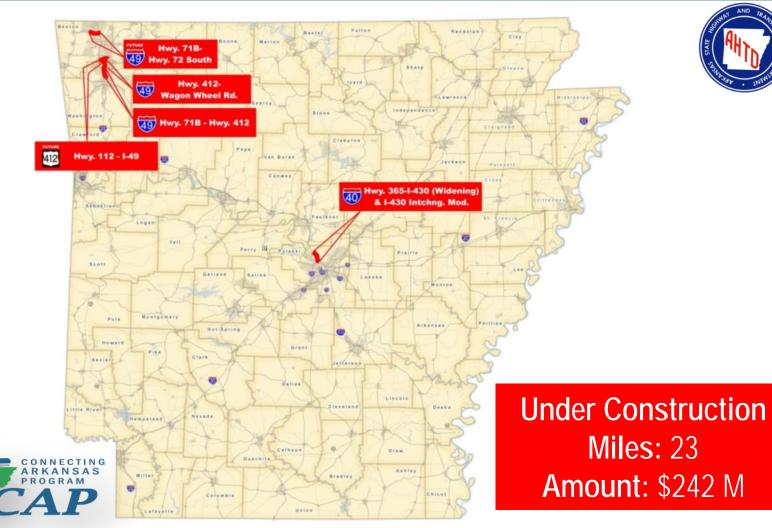














Lincoln

Drew Ashley

Dallas

Calhoun

Columbia

Bradley

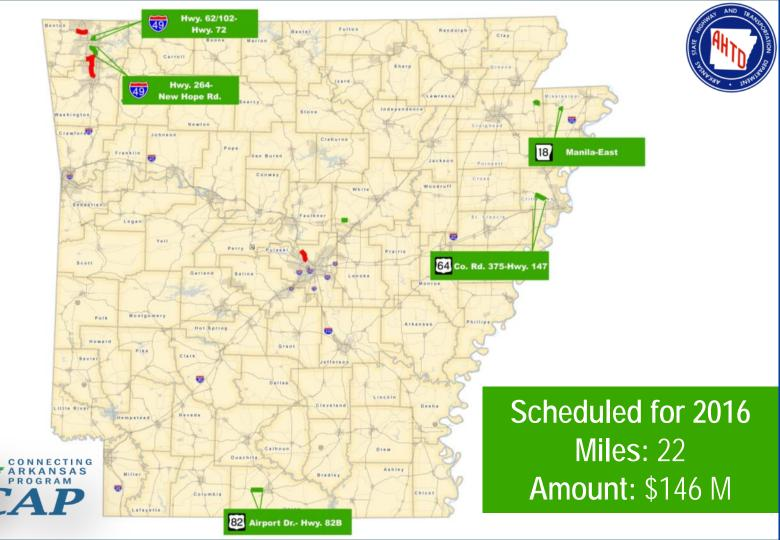
Scott

Howard



Scheduled for 2015 Miles: 7

Amount: \$25 M





Governor's Working Group on Highway Funding

Governor's Working Group on Highway Funding



ARKANSAS STATE HIGHWAY COMMISSION

MINUTE ORDER

District: Statewide County: Statewide Page 1 of 1 Page

Category: Commission Policy

WHEREAS, Arkansas has the 12th largest highway system in the nation with 16,369

miles; and

WHEREAS, 80% of the total vehicle miles traveled and 96% of the heavy truck travel in Arkansas are on state highways; and

WHEREAS, Arkansas currently ranks 47th in the nation in the amount of revenue per mile received for highway improvements; and

WHEREAS, the Arkansas Primary Highway Network has been developed as a grid system that provides for interstate and regional movement, for linkages to population centers, for critical service, and for other high traffic routes; and

WHEREAS, the Arkansas Highway Commission has conducted regional public involvement sessions that included the presentation of the Arkansas Primary Highway Network; and

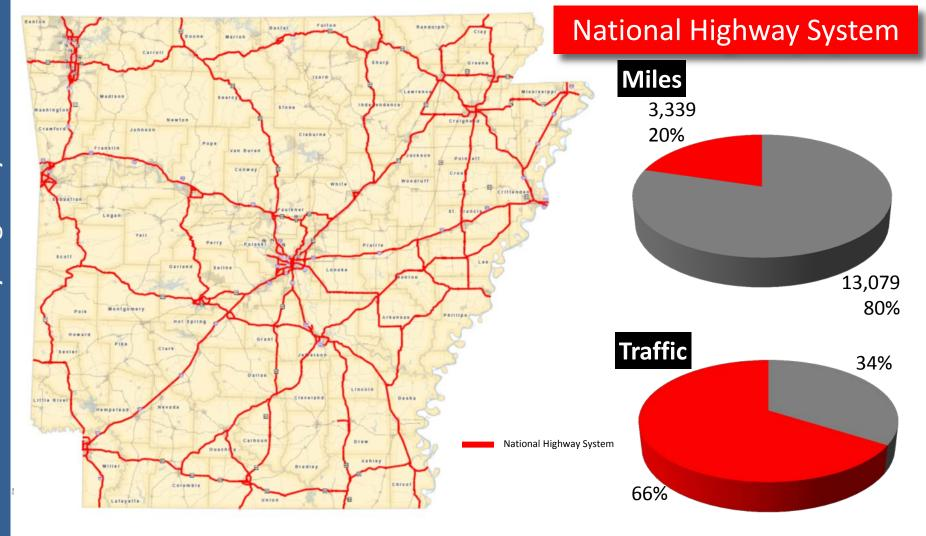
WHEREAS, the Arkansas Primary Highway Network accounts for approximately 50% of the state highway mileage and carries approximately 92% of all travel on the highway system.

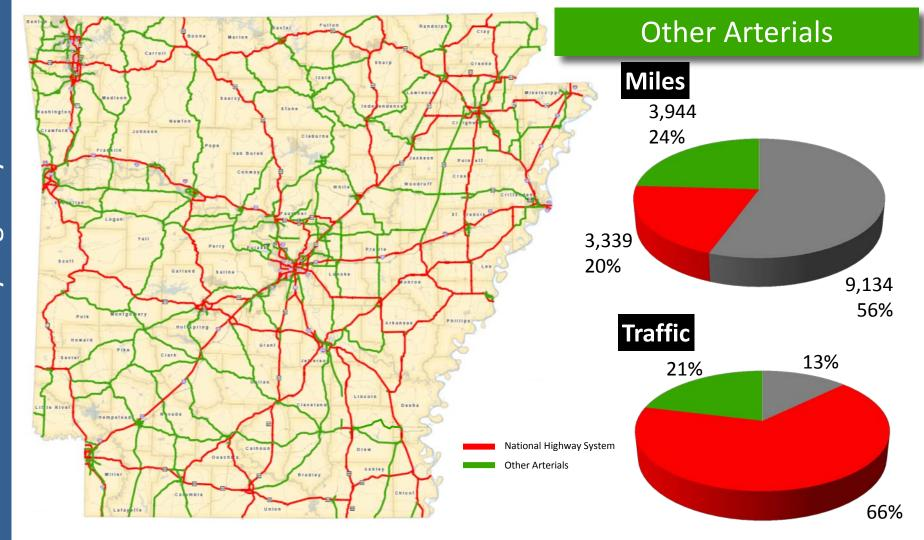
NOW THEREFORE, the Arkansas Primary Highway Network is hereby adopted.

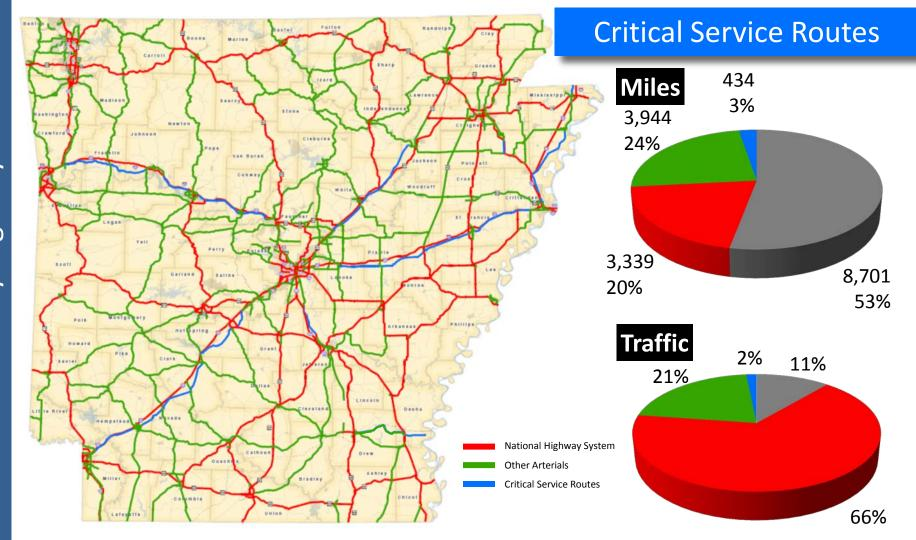
FURTHERMORE, the Arkansas Primary Highway Network should be revised periodically to address changing conditions.

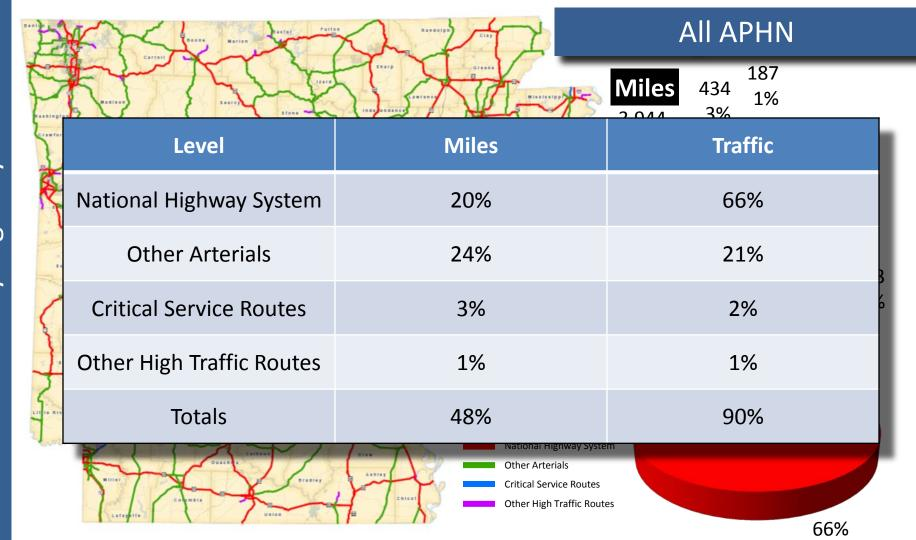








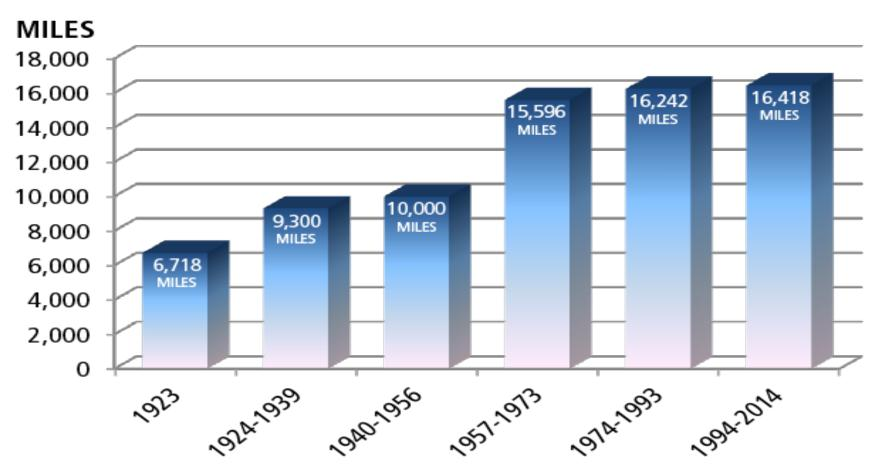




Projects Let Since April 2004

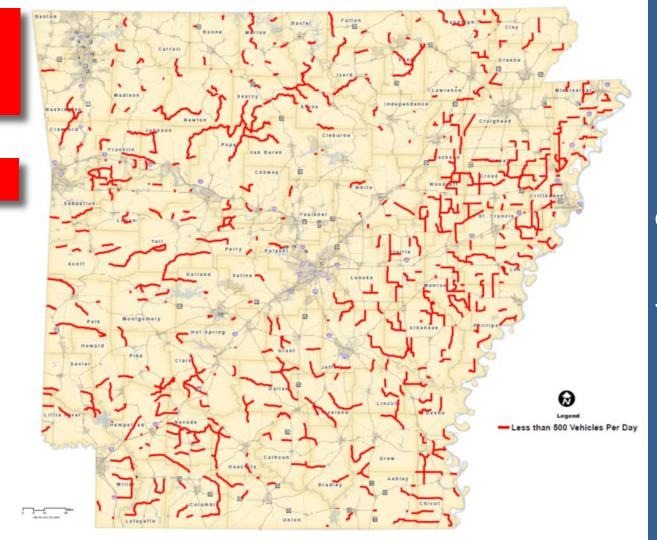
	Award Amount			Miles				
Let Year	Off APHN	On APHN	Total	Percent On APHN	Off APHN	On APHN	Total	Percent On APHN
2015	7,367,797	280,505,266	287,873,063	97%	3.58	66.28	69.86	95%
2014	27,362,504	836,292,844	863,655,348	97%	83.14	498.52	581.66	86%
2013	19,338,011	567,963,212	587,301,223	97%	85.96	608.72	694.68	88%
2012	54,180,845	616,208,382	670,389,227	92%	109.56	554.18	663.74	83%
2011	54,751,697	450,829,062	505,580,759	89%	159.34	376.25	535.59	70%
2010	27,688,287	514,687,298	542,375,585	95%	101.08	372.26	473.34	79%
2009	19,640,679	457,302,477	476,943,156	96%	12.04	305.52	317.56	96%
2008	5,226,298	331,245,367	336,471,665	98%	11.43	250.95	262.38	96%
2007	14,374,416	325,089,103	339,463,519	96%	12.44	262.55	274.99	95%
2006	4,495,579	375,741,208	380,236,787	99%	1.45	168.29	169.74	99%
2005	31,922,160	368,792,828	400,714,988	92%	29.56	329.84	359.40	92%
2004	23,022,873	240,786,635	263,809,508	91%	25.67	181.14	206.81	88%
Totals	289,371,146	5,365,443,682	5,654,814,828	95%	635.25	3,974.50	4,609.75	86%

GROWTH OF THE HIGHWAY SYSTEM



Routes With Less Than 500 Vehicles Per Day

3,910 Miles



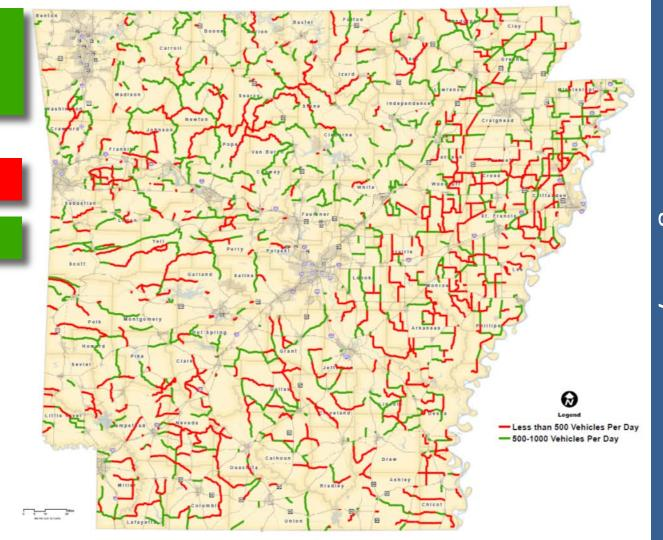


Routes With 500 to 1000 Vehicles Per Day

3,910 Miles

3,267 Miles





Routes With 1000 to 2000 Vehicles Per Day

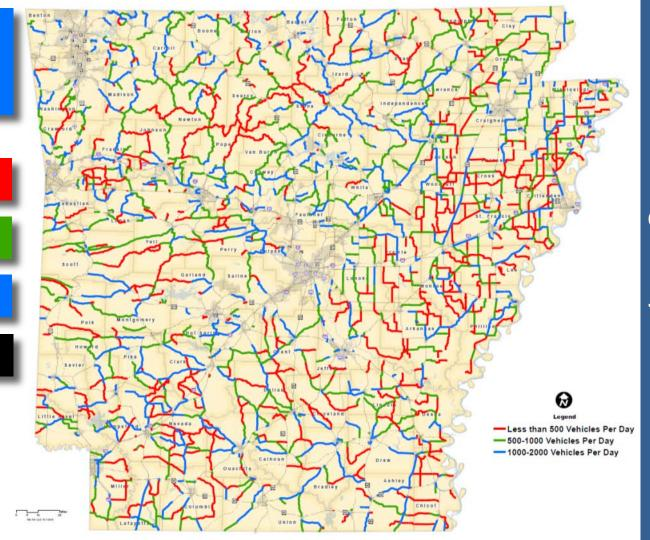
3,910 Miles

3,267 Miles

2,818 Miles

Total 9,995 Miles





Agenda Item 7

Bid Letting Results

October 13, 2015

Summary of the October 13th Bid Letting

Type Projects	Number of Projects	Bid Amount
State	29	233,443,713.98
City	4	4,883,077.82
County	4	3,211,072.92
Total	37	241,537,864.72



Route	County	Job Name	Apparent Low Bidder	Bid Amount
284	Cross	Branch of Caney Creek Str. & Apprs.	No Bids Received	-
147	Crittenden	Hwy. 131-North	Crisp Contractors	2,674,544.60
131	Lee	Ditch at L.M. 1.85 Str. & Apprs.	Dement Construction	3,186,495.34
44	Phillips	Bee Bayou Str. & Apprs.	Central Arkansas Contractors	1,553,513.05
HITERSTATE 40	St. Francis	Shearerville-West (Cable Median Barrier)	Collins & Hermann	2,982,904.04
291	Grant	Moore's Slough Tributary Str. & Apprs.	No Bids Received	-

Route	County	Job Name	Apparent Low Bidder	Bid Amount
165	Chicot	Hwy. 208-Hwy. 65 (Rehab.) (Sel. Secs.) (Ph. II)	Pine Bluff Sand & Gravel	3,093,437.15
INTERSTATE 30	Hempstead	Hwy. 278-Hwy. 299	Cranford Construction	8,582,753.83
INTERSTATE 49	Crawford & Washington	I-49 Pavement Rehabilitation (Sel. Secs.)	Koss Construction	22,169,030.49
162	Crawford	Hwy. 162 Improvements (Alma)	Forsgren	9,593,292.68
16	Washington	Middle Fork White River Str. & Apprs. (Fayetteville)	Manhattan Road & Bridge	8,334,283.19
167	Independence	CR 80 (Antioch Road)-South City Limits Cave City	White River Materials	16,687,722.14

Route	County	Job Name	Apparent Low Bidder	Bid Amount
25	Cleburne	Hwy. 25 Spur-Locust Grove (Passing Lanes)	Bobby Kennedy Construction	3,829,000.28
63	Sharp	Hardy-East (Passing Lanes)	H.R. Quadri Contractors	4,058,548.26
66	Stone	South Sylamore Creek-East (Passing Lane)	Pace Construction	3,113,000.00
430 10	Pulaski	I-430/Hwy. 10 Interchange Impvt. (Little Rock)	Kiewit Infrastructure South	21,775,897.80
30 430	Pulaski	I-30/I-430 Interchange Impvt. (Little Rock) (Ph. II)	Weaver-Bailey Contractors	19,466,327.71
167	Union	El Dorado-Hwy. 335	W.G. Yates & Sons Construction	21,195,750.67

Route	County	Job Name	Apparent Low Bidder	Bid Amount
NTERSTATE 40	Faulkner	Conway South IntchngHwy. 365 (Base & Surf.)	Rogers Group	4,621,787.09
7	Pope	Dover-North (Passing Lanes)	Blackstone Construction	6,341,246.40
7	Pope	Newton Co. Line-South (Passing Lane) (Ph. II)	Hardrock Construction	3,909,919.18
65 ⁸ 286	Faulkner	I-40-Thomas G. Wilson Dr. (Conway)	Rogers Group	9,771,817.55
74 377	Searcy	Gourd & Granny Creek Strs. & Apprs.	Crouse Construction	3,335,513.04
16	Benton	Illinois River Str. & Apprs.	Manhattan Road & Bridge	6,150,184.18

Route	County	Job Name	Apparent Low Bidder	Bid Amount
23	Madison	Hwy. 74-Huntsville Strs. & Apprs.	Crouse Construction	6,048,708.04
264	Benton	Osage Creek Str. & Apprs.	Mobley Contractors	2,962,881.10
265	Benton	Hwy. 264-Pleasant Grove Rd.	Crossland Construction	15,696,522.36
18	Mississippi	Hwy. 18 Improvements (Manila)	Lakeside Contractors	14,552,170.54
Various	Various	Shoulder Rumble Strips/Stripes (Sel. Secs.) (Districts 1, 5, 6 & 10)	Contractors Specialty Service	7,756,463.27

Agenda Item 8

Upcoming Events

October 9-18

Arkansas State Fair | AHTD Employees

11:00 a.m. to 10:00 p.m. Daily | Hall of Industry - Little Rock

October 15

Conway Business Expo Speaking Engagement | Director Bennett

11:30 a.m. | Conway Expo Center – Conway, Ark.

October 19

Blytheville Chamber Speaking Engagement | Director Bennett

11:30 a.m. | Holiday Inn – Blytheville, Ark.

October 19

Randolph County Chamber Annual Meeting | Commissioner Farmer

6:30 p.m. | Pocahontas, Ark.

October 21

AAPA Speaking Engagement | Director Bennett

11:30 a.m. | Central Office Auditorium

October 22

Governor's Working Group on Highway Funding

1:30 p.m. | State Capitol Room 151

October 27

Hot Springs Chamber Commission Appreciation Dinner

5:00 p.m. | Hot Springs, Ark.

Agenda Item 9

Other Business and Discussion

AASHTO SKILLS AWARDS



Arkansas Highways Magazine



Milkweed Management
Plan Article



IDRIVE ARKANSAS
Marketing Program



SASHTO Annual Report Prepared by AHTD

AASHTO Faces of Transportation Photography Contest



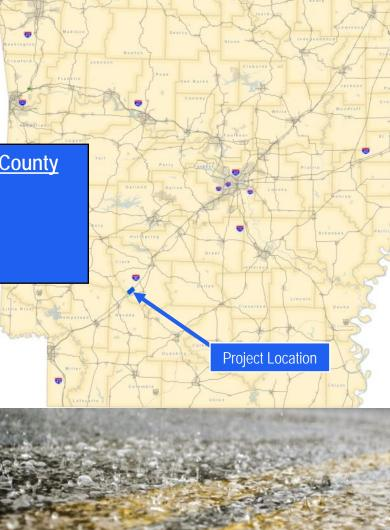
People's Choice Awards

National Roadway Safety Award

Improving Interstate Safety with Pavement Surface Treatments







Arkansas State Highway Commission Meeting

Wednesday, October 14, 2015