








Prior to 1913

"We are always yapping about the 'Good Old Days' and how we look away back and enjoy it, but I tell you there is a lot of hooey to it."

Will Rogers



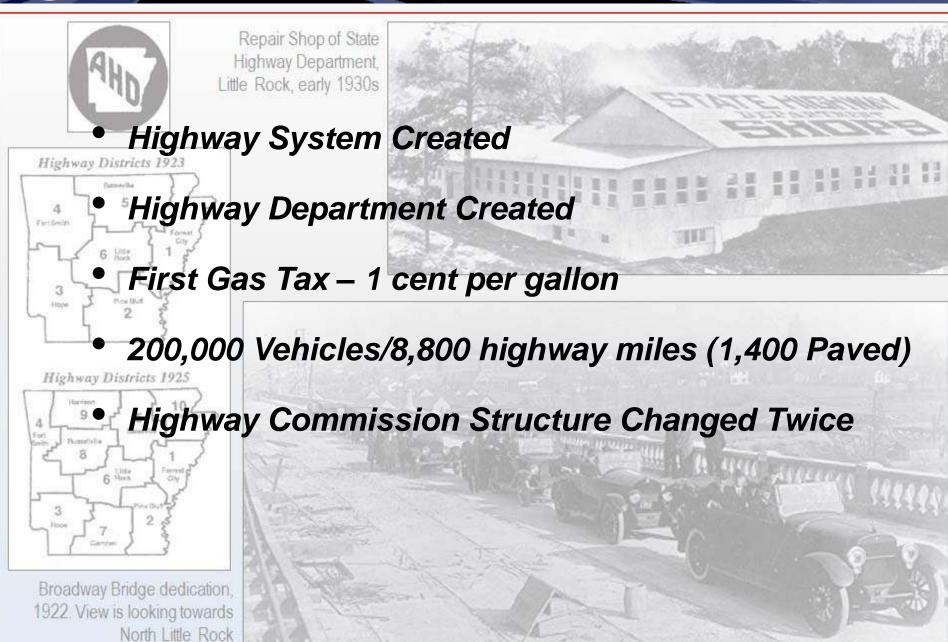


The Teens

- First Commission Created
 - **√** No Highway Department
 - √ No Highway System
- 3,600 Vehicles \$72,000 Total Budget
- 36,000 Miles of Public Roads

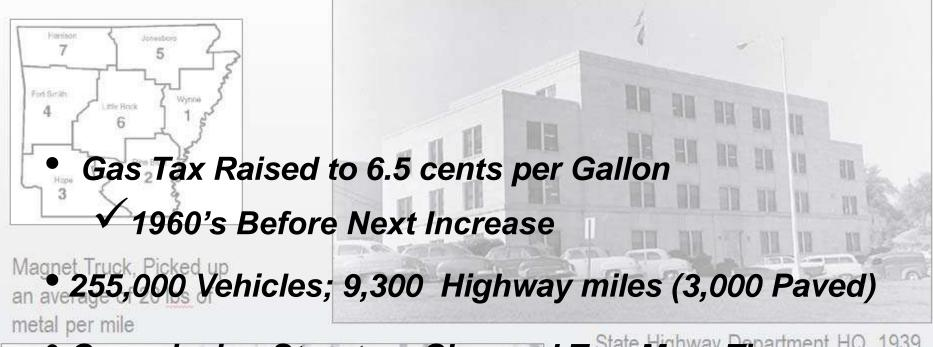


The Twenties





The Thirties











The Forties



Operation of the Henderson Ferry at Norfork Lake cost \$117,981 for 1947-48. During this period 189,856 vehicles were ferried over at an average cost of 62¢

Commission Structure Changed Two More Times

Too much Political Influence on Highways operation, - Growing Discontent the Buffalo River at

Highway 14 from 1929-1958.



The Fifties



1951 - Highway Audit Commission Report

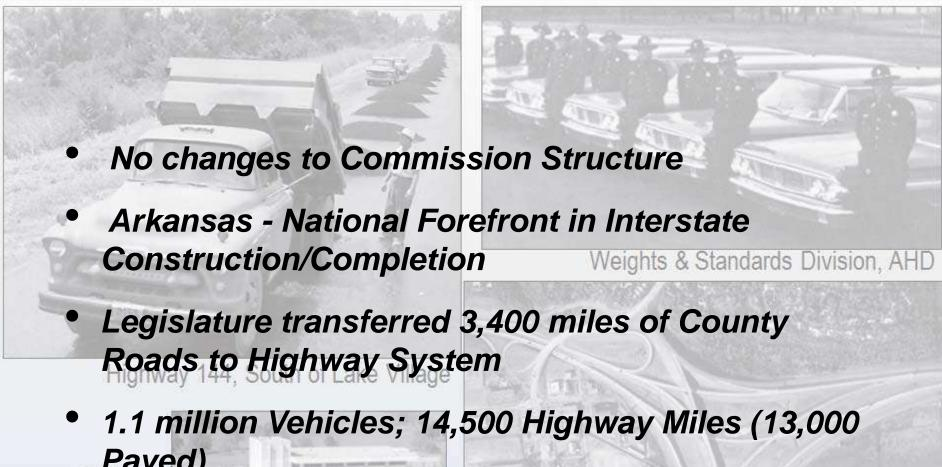
- "the advice counsel and expert know-how which is available from the Department's own technical
- 750,000il/ehitles staffs bear scant weight indeed
- when they are in conflict with the political 11,000 Miles State Highways of the moment." (8,800 Paved)
- 9 Legislative Acts Restructured Commission since 1913
- 1952 Mack Blackwell Amendment

Widening Hwy 67 near Malvern, 1956






The Sixties



Paved)
Highway
Department
Complex at I-30
/ Hwy 338, late



The Seventies



- Legislature transferred nearly 1,000 more miles of County Roads to Highway System
- South Terminal Interchange

AHC Lawrence Blackwell burning

- Department adds "Transportation" to its name—at a ceremony in 1975.
 Authority Expanded
- 1st State to Complete its Interstate System (1975)
- 1.7 million Vehicles; 16,000 Highway Miles (15,000 Paved)

Toad Suck Ferry on Arkansas River at Highway 60, 1970




The Eighties



East-We-2.0emillion Vehicles; 16,200 Highway Miles moval costs linking Hwy 270 W and reached \$4 M, 1984

linking Hwy 270 W and Hwy 70 W in Hot Springs.



Transportation Safety Agency, 1989



The Nineties

- 1991 Highway Improvement Program
- 1993 Last Federal Gas Tax Increase
- 1999 Last State Gas Tax Increase
- 1999 Interstate Rehabilitation Program 1991 Highwa First Highway Bond Issue in 50 years
 - I-540 (now I-49) and I-530 Completed
 - 2.1 million Vehicles; 16,400 Highway Miles

Dedication of I-540 and Bobby Hopper Tunnel, 1999



The New Millennium







New White River Bridge on Hwy 64 at Augusta opened in 2001.





Fixing America's Surface Transportation (FAST) Act

- Authorizes 5 Years of Funding
 - Federal Fiscal Years (FFYs) 2016-2020
- \$225.2 Billion for Highway Investment
- Over 5 Years:
 - \$20.2 Billion Increase from FFY 2015
 - \$250 Million Increase for Arkansas





Funding Challenges

- Additional State Highway Funds Needed to Match Federal Highway Funds
 - ✓ Typically 80% Federal 20% State Funds
 - ✓ Use or Lose

STATE FISCAL YEARS 2016-2020 ESTIMATED STATE HIGHWAY REVENUE ANALYSIS

x \$1,000,000

	2016	2017	2018	2019	2020	AVG
Sources and Revenues:						
Motor Fuels and Registration Fees	\$ 356.4	\$ 358.2	\$ 360.0	\$ 361.8	\$ 363.6	
4¢ Diesel Tax - Committed to the Interstate Rehab. Program (IRP)	\$ 16.5	\$ 16.5	\$ 16.5	\$ 16.5	\$ 16.5	
Natural Gas Severance Tax	\$ 29.0	\$ 29.7	\$ 30.4	\$ 31.2	\$ 32.0	
TOTAL	\$ 401.9	\$ 404.4	\$ 406.9	\$ 409.5	\$ 412.1	\$ 407.0
Less Fixed Expenditures:						
Maintenance	\$ 221.8	\$ 222.9	\$ 224.0	\$ 225.1	\$ 226.3	
Administration	\$ 21.8	\$ 21.9	\$ 22.0	\$ 22.1	\$ 22.2	
Operations	\$ 26.2	\$ 26.4	\$ 26.5	\$ 26.6	\$ 26.8	
Budgeted Construction w/o Right of Way	\$ 44.9	\$ 45.1	\$ 45.4	\$ 45.6	\$ 45.8	
IRP Debt Service	\$ 16.5	\$ 16.5	\$ 16.5	\$ 16.5	\$ 16.5	
TOTAL	\$ 331.3	\$ 332.8	\$ 334.4	\$ 336.0	\$ 337.6	\$ 334.5
Total State Highway Funds Available for Highway Construction Program	\$ 70.6	\$ 71.6	\$ 72.5	\$ 73.5	\$ 74.5	\$ 72.5
Less Required State Highway Matching Funds for Federal Highway Funds	\$ 116.7	\$ 119.4	\$ 121.9	\$ 124.8	\$ 127.8	\$ 122.1
Shortfall in State Highway Matching Funds Needed for Federal Highway Funds	(\$ 46.1)	(\$ 47.8)	(\$ 49.4)	(\$ 51.3)	(\$ 53.3)	(\$49.6)






Funding Challenges

- Additional State Highway Funds Needed to Match Federal Highway Funds
 - ✓ Typically 80% Federal Hwy. Funds are Matched by 20% State Hwy. Funds
 - ✓ Use or Lose
- Reduction in Annual State Highway Revenue Available to Match Federal Highway Funds
 - ✓ Arkansas State Aid City Street Program- \$ 14 M
 - ✓ Increased Maintenance Budget
 \$ 18 M
 - ✓ Declining Natural Gas Severance Tax Revenue
 \$ 20 M

Total Annual Reduction - \$52 M






"An efficient transportation system is critical for Arkansas' economy and the quality of life of the state's residents."

GOALS

Needs	Net to AHTD (x \$1 M)	Cumulative Amount (x \$1 M)	Benefits
Immediate/Short-Term (within 2 years)	\$110	\$110	Critical NeedsMatch Federal Highway FundsOverlays
Mid-Term (within 3-5 years)	\$140	\$250	 Enhanced Maintenance Program ✓ Pavement Restoration of 50% of the State Highway System every 15-20 years
Long-Term (within 6-10 years)	\$150	\$400	Enhanced Economic Development Program

Ultimate (10+ Years) \$1.68 Billion	 Economic Development Projects Completed ✓ I-49, I-69 ✓ Four-lane Grid System ✓ State of Good Repair for Bridges and Pavement ✓ AHTD Equipment Fleet – Average Age 8 Years ✓ All AHTD Facilities Modernized
--	---











January 19, 2016 Press Conference









Highway Funding Option Presented by Governor Hutchinson 2016 Special Session

Item	Source	2017 (x \$1M)	2018 (x \$1M)	2019 (x \$1M)	2020 (x \$1M)	2021 (x \$1M)
Transfer 2015 Unobligated Funds	Surplus	\$20.0				
Transfer from Governor	Rainy Day Fund	\$20.0				
Transfer Sales Tax New & Used Vehicles	General Revenue	\$ 1.5	\$ 8.0	\$15.0	\$20.0	\$25.0
Redirect Diesel Tax	General Revenue		\$ 2.7	\$ 2.7	\$ 2.7	\$ 2.7
Eliminate Deduction - Temporary ½ cent Sales Tax	State Central Services	\$ 5.4	\$ 5.4	\$ 5.4	\$ 5.4	\$ 5.4
Total		\$46.9	\$16.1	\$23.1	\$28.1	\$33.1
			F-101		. 10 \/	A

Vehicles	General Revenue	\$ 1.5	\$ 8.0	\$15.0	\$20.0	\$25.0
Redirect Diesel Tax	General Revenue		\$ 2.7	\$ 2.7	\$ 2.7	\$ 2.7
Eliminate Deduction - Temporary ½ cent Sales Tax	State Central Services	\$ 5.4	\$ 5.4	\$ 5.4	\$ 5.4	\$ 5.4
Total		\$46.9	\$16.1	\$23.1	\$28.1	\$33.1
			Estimat	e based o	n 10-Year	Average
Allocate 25% of General Improvement Funding	Surplus		\$4	18.0 \$48	3.0 \$48.	0 \$48.0

verlicles						
Redirect Diesel Tax	General Revenue		\$ 2.7	\$ 2.7	\$ 2.7	\$ 2.7
Eliminate Deduction - Temporary ½ cent Sales Tax	State Central Services	\$ 5.4	\$ 5.4	\$ 5.4	\$ 5.4	\$ 5.4
Total		\$46.9	\$16.1	\$23.1	\$28.1	\$33.1
			Estimat	e based o	on 10-Year	Average
Allocate 25% of General Improvement Funding	Surplus		\$4	18.0 \$4	8.0 \$48.	0 \$48.0
Total		\$46.9	\$6	64.1 \$7	1.1 \$76.	1 \$81.1

verlicies						
Redirect Diesel Tax	General Revenue		\$ 2.7	\$ 2.7	\$ 2.7	\$ 2.7
Eliminate Deduction - Temporary ½ cent Sales Tax	State Central Services	\$ 5.4	\$ 5.4	\$ 5.4	\$ 5.4	\$ 5.4
Total		\$46.9	\$16.1	\$23.1	\$28.1	\$33.1
			Estimat	e based o	n 10-Year	Average
Allocate 25% of General Improvement Funding	Surplus		\$4	18.0 \$48	3.0 \$48.	0 \$48.0



Funding Challenges









Funding Challenges

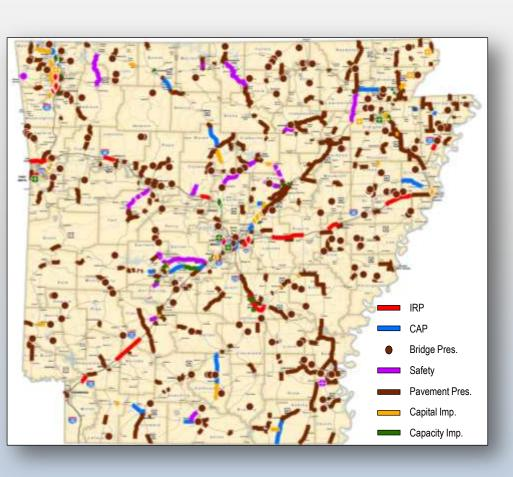


"Arkansas Works"

- Governor's Health Care Reform
 - Special Session--April 6
 - Fiscal Session--April 13




Draft 2016-2020 STIP



"When you realize the value of all life, you dwell less on what is past and concentrate more on the preservation of the future."











History



Year	Description
1069 2012	US Highway 63, Interstate 55 to Jonesboro
1968-2012	Upgraded to Interstate Standards
	44 miles, \$250 Million
1988-2010	\$ 65 Million in Federal-aid Earmarks
	Designated as Congressionally Designated
1998	High Priority Corridor 39
	from Interstate 55 to Marked Tree
2001	Designated as Future I-555





Success

INTERSTATE







I-555 Pavement Restoration

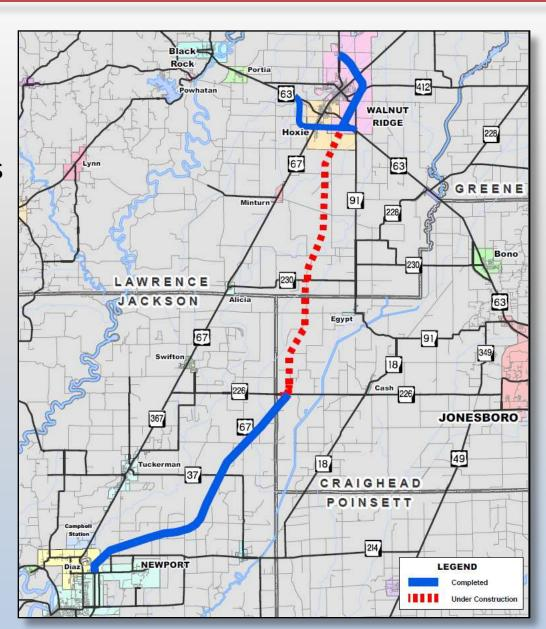


Highway 67

- Newport Hwy. 226
- Hwy. 226 Hwy. 63
 - ✓ Opening Late 2016
- Walnut Ridge / Hoxie Bypass

GRAND TOTAL 44.5 Miles \$246 Million







Highway 226



✓ Completed

- Highway 67 to Cash Bypass
- 5.6 miles
- \$20 Million

✓ Under Construction

- Cash Bypass to Highway 49
- 6.8 miles
- \$62 Million
- Estimated Complete mid-2016

GRAND TOTAL

- 12.4 Miles
- \$82 Million





Highway 18 Corridor



✓ Completed

- 39 miles
- \$120 Million

✓ Under Construction

- 15 miles
- \$52 Million
- Monette-Manila
 - o Late 2017
- Hwy. 18 Improvements Blytheville
 - o Mid-2016

✓ GRAND TOTAL

- 56.4 Miles
- \$212 Million







Highway 18 (Highland Ave.)



2016-2010 DRAFT STIP

- ✓ Intersection Improvements
 - Caraway Road
 - \$3.5 Million
 - Federal Fiscal Year 2018
 - Main Street
 - \$1.0 Million
 - Federal Fiscal Year 2019

✓ Burlington Northern Santa Fe RR Overpass

- TIGER Grant with Local Match –
 \$1.5 Million to begin Project Development
- Construction Cost \$9.6 Million
- Partnering with AHTD
- Estimated Let Date: Late 2016







Highway 49

2016-2020 DRAFT STIP

✓ Widening

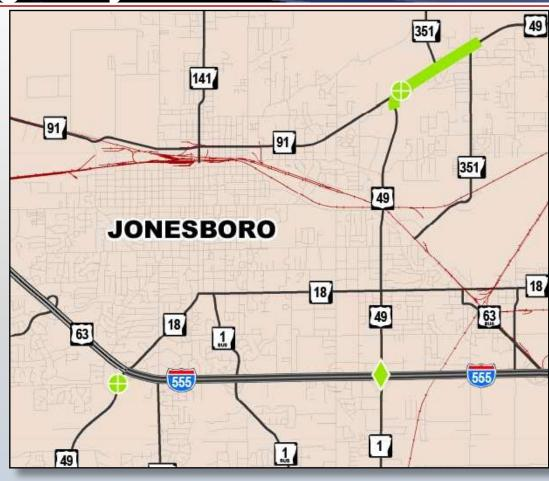
- Highway 91 Highway 351 South
- o \$10.4 Million
- Federal Fiscal Year 2019

✓ Interchange Improvements

- o Highway 91
- o \$10.0 Million
- Federal Fiscal Year 2019
- Interstate 555
- o \$7.0 Million
- Federal Fiscal Year 2019
- Parker Road
- o \$2.0 Million
- o Federal Fiscal Year 2019

✓ GRAND TOTAL

- 4 Miles
- \$30.5 Million









Highway 351

Under Construction

✓ Highway 351/ Aggie Rd Roundabout

Included in Draft 2016-2020 STIP:

- ✓ Highway 49 Pleasant View Dr. (Old Greensboro Rd.)
- ✓ Highway 49 South (Airport Rd.)
- ✓ Highway 351 Railroad Overpass (Airport Rd.)







Highway 1B (Harrisburg Road)





Included in Draft 2016-2020 STIP:

✓ Widening

- Parker Road Forrest Hill Road
- 0.26 mile
- \$2 Million
- Federal Fiscal Year 2019

✓ Pavement Preservation

- Highway 18 South
- 3.03 miles
- \$800,000
- Federal Fiscal Year 2017

✓ GRAND TOTAL

- 3.3 Miles
- \$2.8 Million





Commerce Drive Extension

Included in Draft 2016-2020 STIP

\$10 Million (Project Development)

Scheduled for 2020

Potential Partnering Project







Highway 91 (Johnson Ave.)

Pedestrian Safety Improvements

- Partnering Project
 - ✓ AHTD
 - ✓ City of Jonesboro
 - ✓ ASU
 - 4 Pedestrian Islands
 - \$151,000



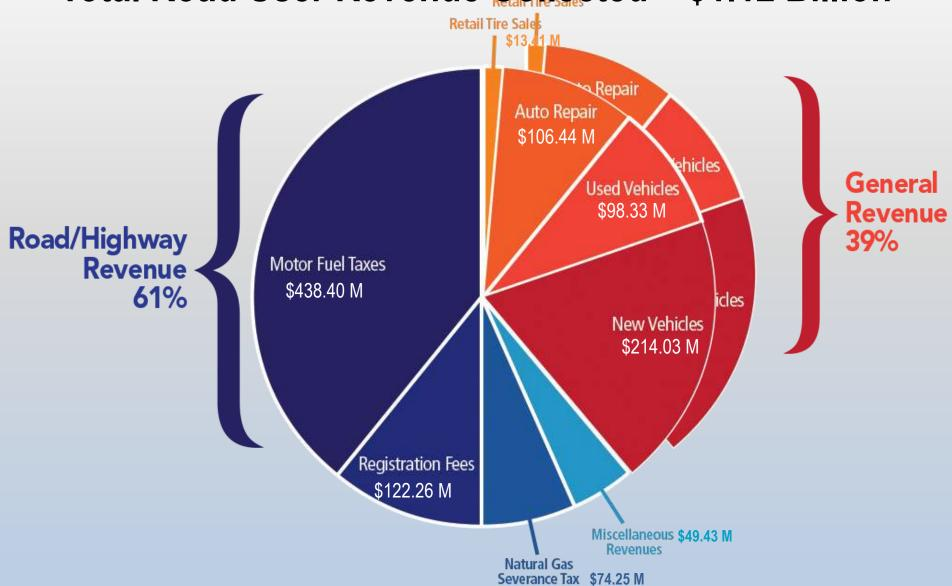






2015 Road User Related Tax Revenue

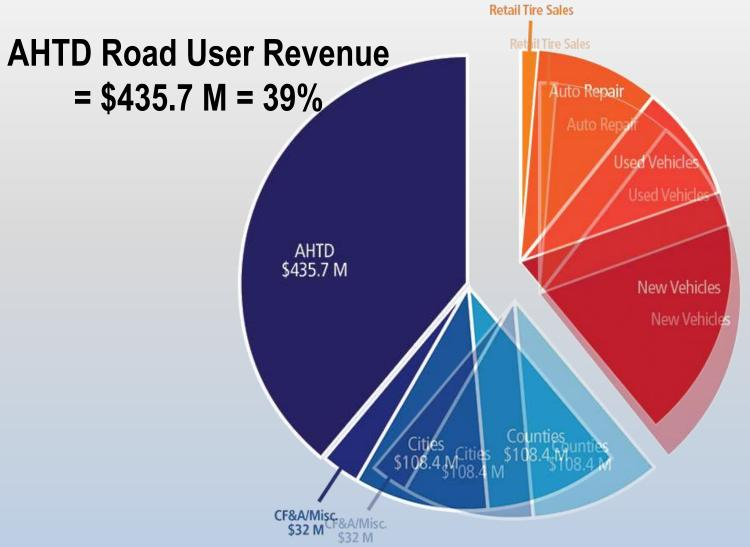
Total Road User Revenue Collected = \$1.12 Billion





2015 Road User Related Tax Revenue

Total Road User Revenue Collected = \$1.12 Billion





- ArkansasHighways.com
- ConnectingArkansasProgram.com
- Vimeo.com/AHTD
- IDriveArkansas.com
- Twitter.com @AHTD









