

Fayetteville Chamber of Commerce Wednesday, November 16, 2016

Current Funding



Fixing America's Surface Transportation (FAST) Act

- Authorizes 5 Years of Funding
 - Federal Fiscal Years (FFYs) 2016-2020
- \$225.2 Billion for Highway Investment
- \$250 Million Increase for Arkansas over 5 Years
 - \$250 Million Increase from FFY 2015



STATE FISCAL YEARS 2016-2020 ESTIMATED STATE HIGHWAY REVENUE ANALYSIS

x \$1,000,000

x \$1,00	0,000					
Sources and Revenues:	2016	2017	2018	2019	2020	AVG
Motor Fuels and Registration Fees	\$ 356.4	\$ 358.2	\$ 360.0	\$ 361.8	\$ 363.6	
4¢ Diesel Tax - Committed to the Interstate Rehab. Program (IRP)		\$ 16.5	\$ 16.5	\$ 16.5	\$ 16.5	
Natural Gas Severance Tax	\$ 29.0	\$ 29.7	\$ 30.4	\$ 31.2	\$ 32.0	
TOTAL	\$ 401.9	\$ 404.4	\$ 406.9	\$ 409.5	\$ 412.1	\$ 407.0
Less Fixed Expenditures:						
Maintenance	\$ 221.8	\$ 222.9	\$ 224.0	\$ 225.1	\$ 226.3	
Administration	\$ 21.8	\$ 21.9	\$ 22.0	\$ 22.1	\$ 22.2	
Operations	\$ 26.2	\$ 26.4	\$ 26.5	\$ 26.6	\$ 26.8	
Budgeted Construction w/o Right of Way	\$ 44.9	\$ 45.1	\$ 45.4	\$ 45.6	\$ 45.8	
IRP Debt Service	\$ 16.5	\$ 16.5	\$ 16.5	\$ 16.5	\$ 16.5	
TOTAL	\$ 331.3	\$ 332.8	\$ 334.4	\$ 336.0	\$ 337.6	\$ 334.5
Total State Highway Funds Available for Highway Construction Program	V //1 6	\$ 71.6	\$ 72.5	\$ 73.5	\$ 74.5	\$ 72.5
Less Required State Highway Matching Funds for Federal Highway Funds		\$ 119.4	\$ 121.9	\$ 124.8	\$ 127.8	\$ 122.1
Shortfall in State Highway Matching Funds Needed for Federal Highway Funds	16 16 11	(\$ 47.8)	(\$ 49.4)	(\$ 51.3)	(\$ 53.3)	(\$49.6)



Act 1 - Arkansas Highway Improvement Plan of 2016

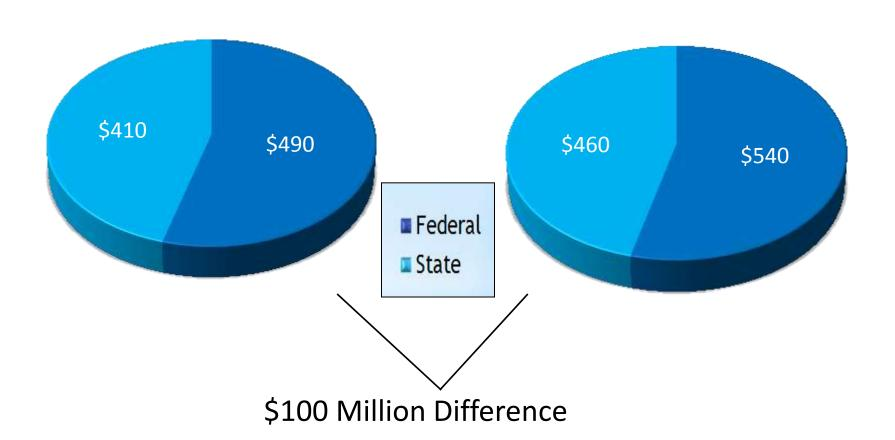
	FY17	FY18	FY19	FY20	FY21
			(x \$1 M))	
2016 Special Session					
Long Term Reserve Fund (formerly named Arkansas Rainy Day Fund)	40.0				
Securities Reserve Fund	1.5	20.0	20.0	20.0	20.0
Redirect the \$4 Million of the Diesel Tax that goes to General Revenue to Highways (70/30 split)		2.7	2.7	2.7	2.7
Eliminate the State Central Services Deduction from 1/2 Cent Sales Tax (70/30 split)	5.4	5.4	5.4	5.4	5.4
Sub-Totals 2016 Special Session	46.9	28.1	28.1	28.1	28.1
Potential in Future Years					
Allocate up to 25% of Future GIF to Highways (Estimate Based on 10 Year Average)		48.0	48.0	48.0	48.0
Totals 2016 Special Session and Potential in Future Years	46.9	76.1	76.1	76.1	76.1



Funding

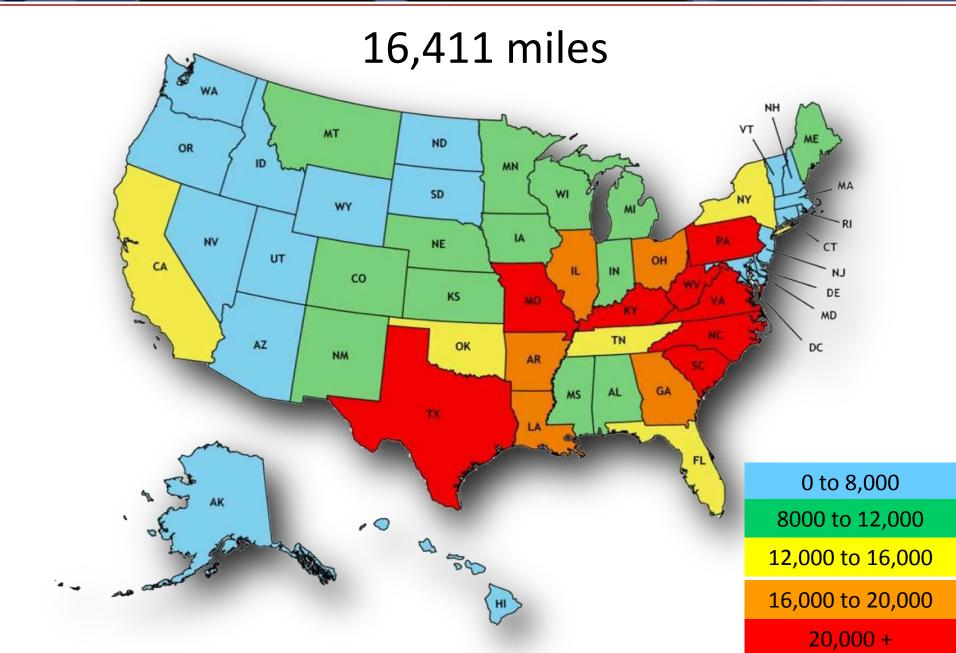
Prior to the FAST Act

After the FAST Act and Special Session



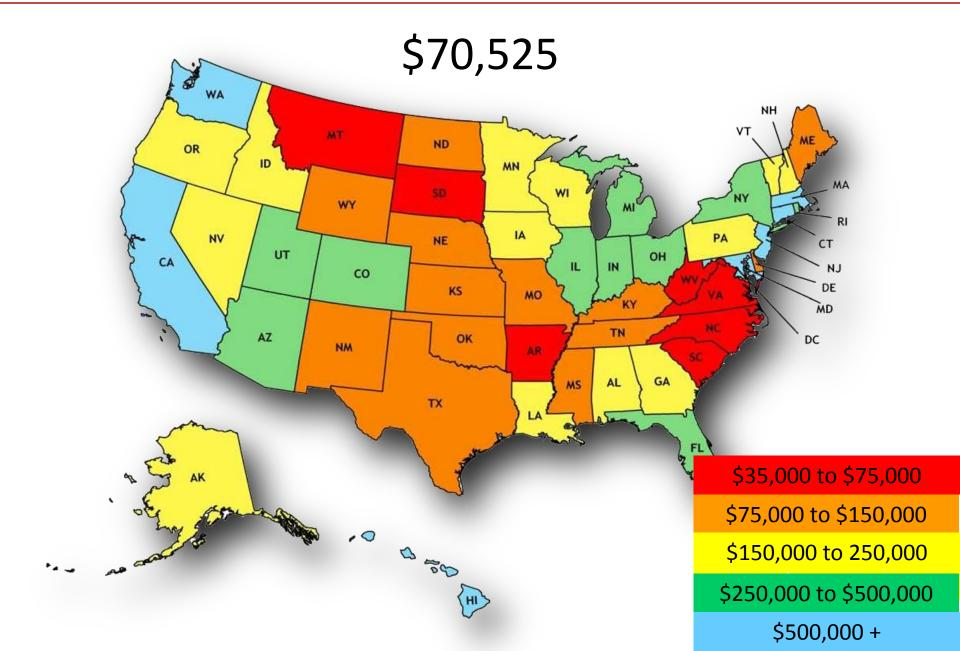


12th in Number of Miles





40th in Revenue Per Mile



Future Needs

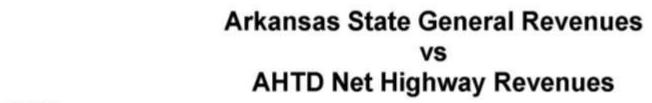


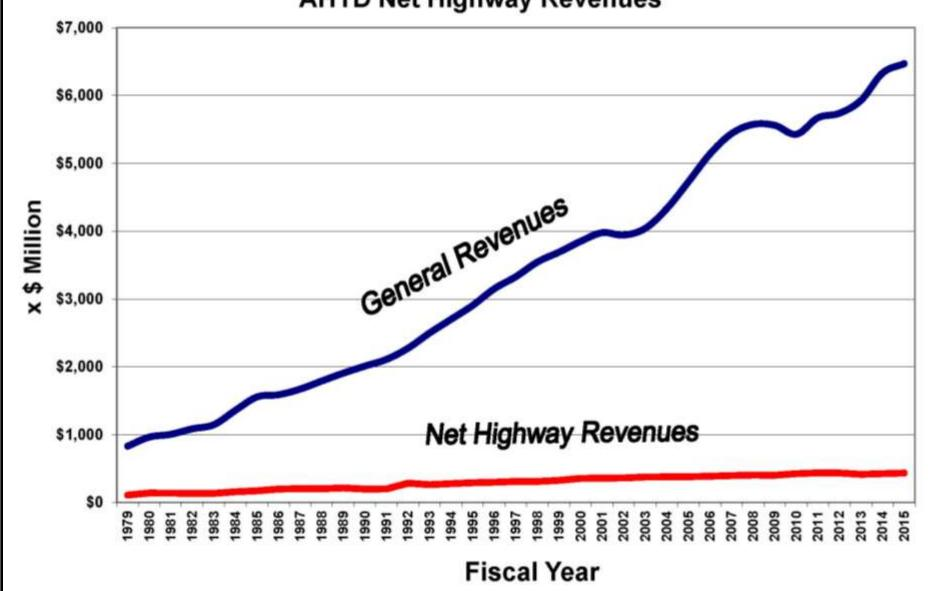


Summary of Needs vs Revenue

	AMOUNT (x \$1 M)
ESTIMATED REVENUE ⁽¹⁾ Federal-aid + State	4,415
TOTAL NEEDS ⁽²⁾ Pavement, Bridges, Capacity, Safety, Equipment, Facilities, ITS	9,001
SHORTFALL	(4,586)

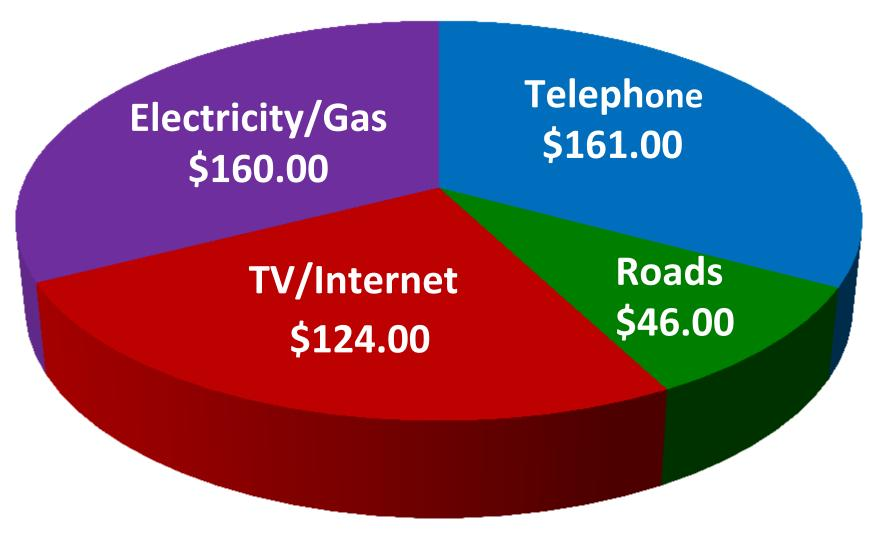
- (1) Revenue Not Currently Dedicated to Routine Maintenance, Administration and Operations
- (2) Does Not Include Economic Development Connectors or Congressionally-Designated High Priority Corridors







Average Monthly Household Expenditures

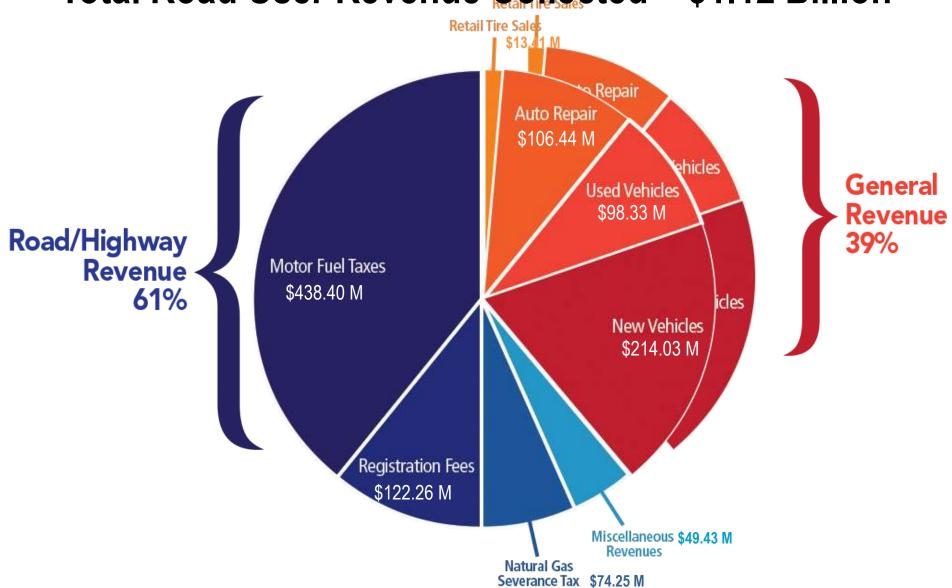






2015 Road User Related Tax Revenue

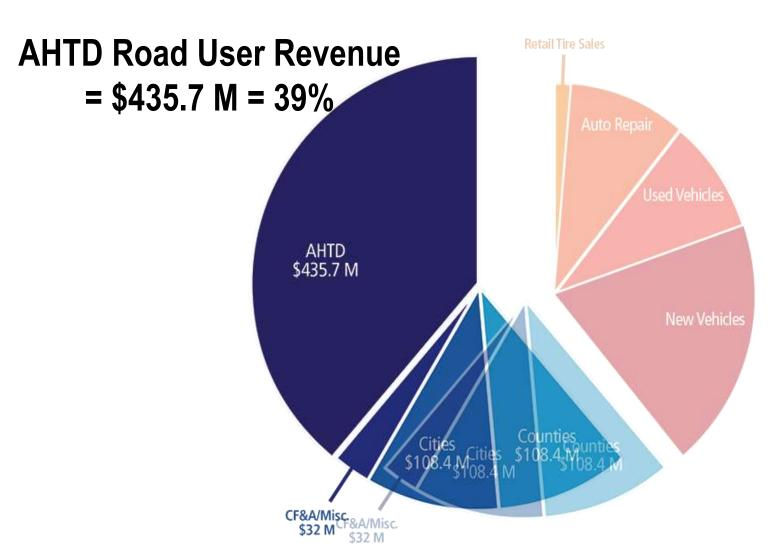
Total Road User Revenue Collected = \$1.12 Billion





2015 Road User Related Tax Revenue

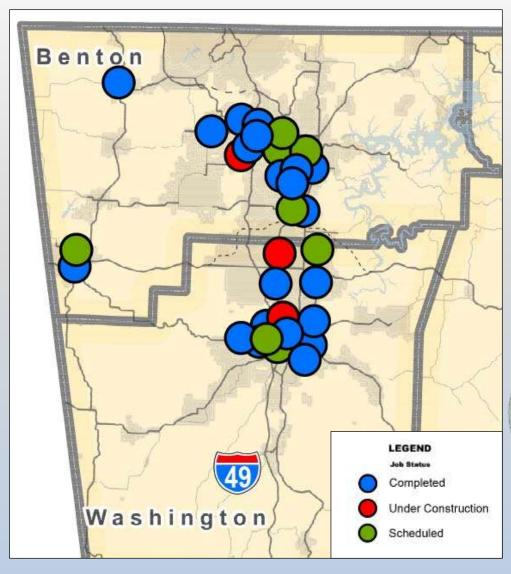
Total Road User Revenue Collected = \$1.12 Billion



Partnerships





















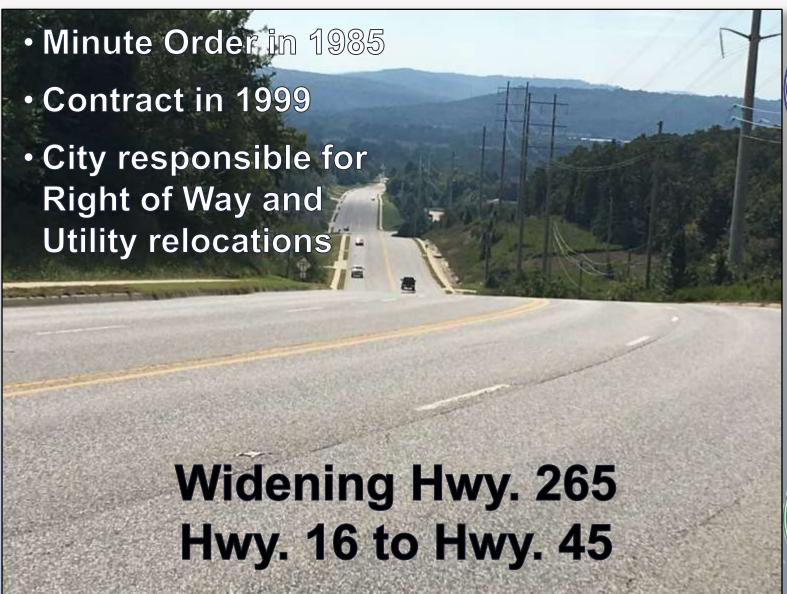


 City responsible for Utility relocations



Widening 112 Spur Garland to I-49







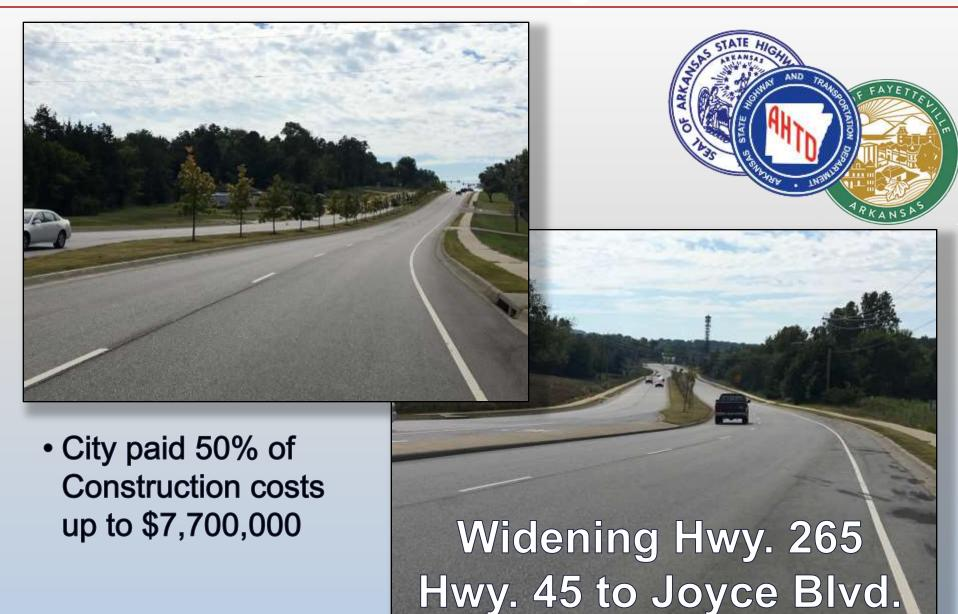



















 City paid 50% of Construction costs up to \$5,000,000

Widening Hwy. 16
Armstrong to Stone Bridge





I-49 & Hwy. 112/71B
Widening & Interchange



A Different kind of Partnering

Makeshift raft successfully crosses Bull Shoals!




Project Update





Benton & Washington Counties: 2005-2022



COMPLETED203 Projects
309.1 Miles
\$471.1 Million

UNDER CONSTRUCTION

25 Projects
53 Miles
\$294.6 Million

SCHEDULED
68 Projects
141.7 Miles
\$578.2 Million

Interstate 49



Corridor



Interstate 49 Corridor Benton & Washington Counties



- 1991 High Priority Corridor
- Completed 1999
- \$603 Million
- Bobby Hopper Tunnel
- April 2014 Signed as I-49



Since 2005

COMPLETED

11 Projects7.4 Miles\$100 Million

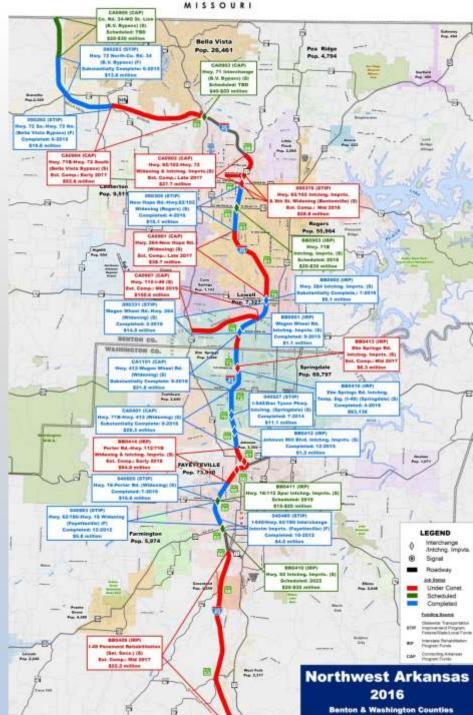
UNDER CONSTRUCTION

4 Projects
13.6 Miles
\$109 Million

SCHEDULED

10 Projects16.0 Miles\$302 Million









Interstate 49 Corridor Rehabilitation





I-40 - Hwy. 62 in Fayetteville

- ✓ Under Construction
 - 28.4 Miles
 - \$22 Million

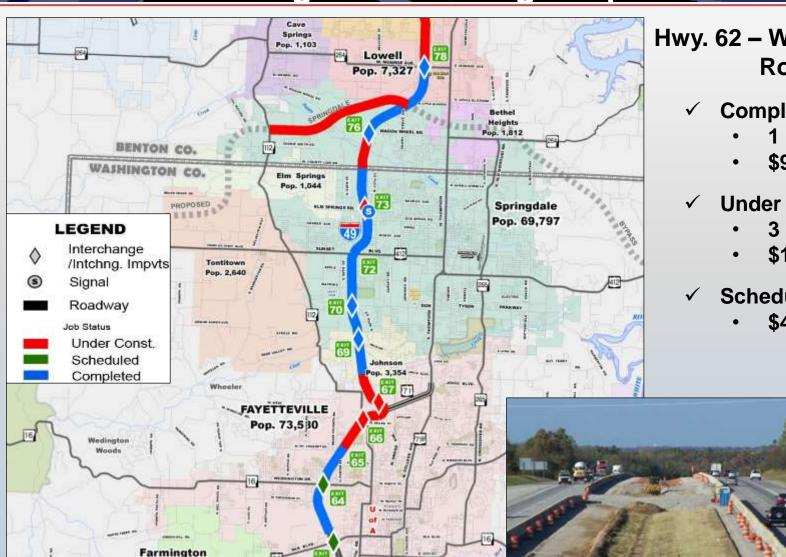




Pop. 5,974

Interstate 49 Corridor Widening & Interchange Improvements





Hwy. 62 - Wagon Wheel Road

- Completed
 - 1 Mile
 - \$90Million
- **Under Construction**
 - 3 Miles
 - \$101 Million
- **Scheduled**
 - \$45 Million



Job BB0414







Job BB0414



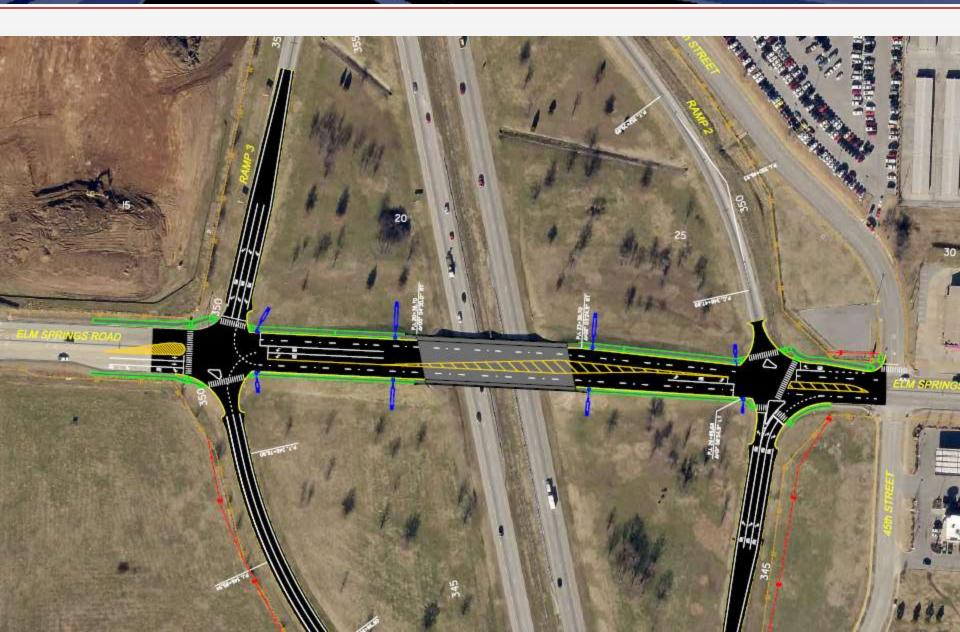






Job BB0413



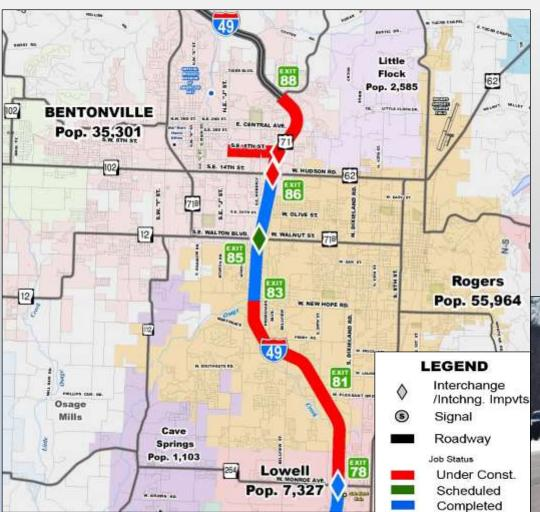




Interstate 49 Corridor Widening & Interchange Improvements



Wagon Wheel Rd. – Hwy. 71B



- ✓ Completed
 - 5.4 Miles
 - \$34 Million
- ✓ Under Construction
 - 6.4 Miles
 - \$53 Million
- √ Scheduled
 - 5.4 Miles
 - \$69 Million



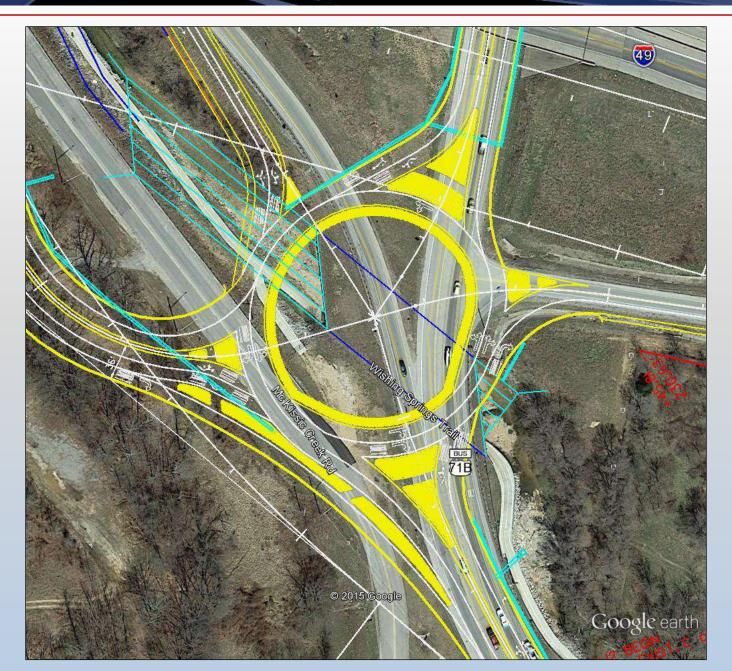


Bella Vista Bypass Roundabout





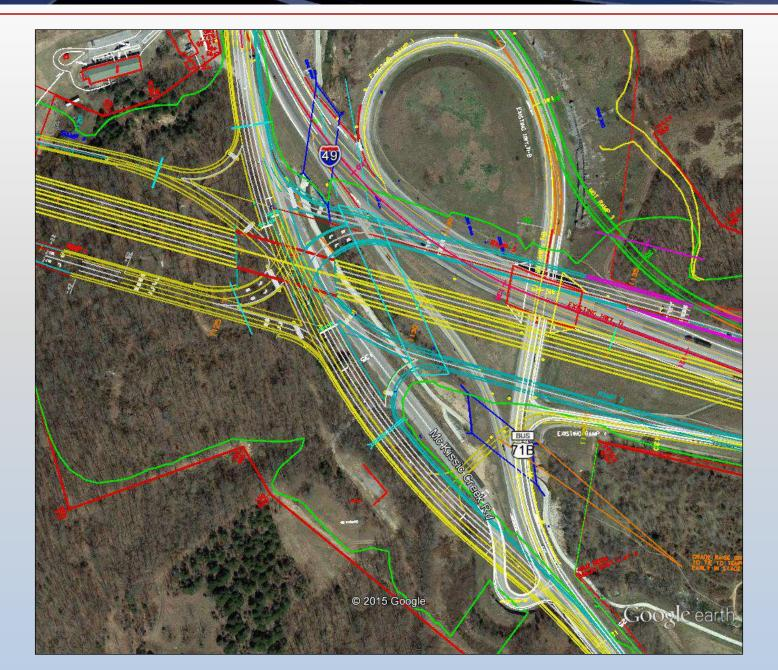
Bella Vista Bypass Roundabout





Bella Vista Bypass SPUI







Interstate 49 Corridor New Location





Bella Vista Bypass

- 5.4 Miles
- \$34 Million
- Completed ✓ Scheduled
 - 5.4 Miles
 - \$69 Million

Under Construction


- 6.4 Miles
- \$53 Million

Draft STIP

- \$50 Million
- **Ultimate Interstate**
- **Contingent Upon Missouri**



Other Highways



of Interest



Highway 112 Corridor

- Fayetteville Bentonville
- Study Adopted
- Major North/South Corridor
- Total Cost \$90 Million to \$140 Million
- Draft Statewide Transportation Improvement Program for Federal Fiscal Years 2016-2010 (STIP)
 - ✓ Hwy. 112 Corridor Improvements
 - Preliminary Engineering / Right-of-Way
 - \$13.0 Million
 - **2**017





Highway 112 Corridor

Poplar Street – Van Asche Dr.



✓ Draft STIP

- Widening 1.6 miles
- \$6.4 Million
- 2018





Highway 265 Corridor



Fayetteville - Rogers

- √ Completed
 - 3.1 Miles
 - \$14 Million
- ✓ Under Construction
 - 4.0 Miles
 - \$15 Million
- ✓ Draft STIP
 - 4.6 Miles
 - \$23 Million









Springdale Bypass (Hwy. 412)





- Hwy 112 I-49
- Began Early 2015 / Complete Mid-2019
- \$100.6 million
- Most Expensive Job in AHTD History





Federal Aid Projects

Statewide					
Funding Program	Number of Projects	Total Awarded			
Transportation Alternatives Program (TAP)	71	\$15,970,981			
Safe Routes to School Program (SRTS)	8	\$1,207,262			
Recreational Trails Program (RTP)	28	\$3,186,694			
All Programs Total	107	\$20,364,937			

Benton and Washington Counties				
Funding Program	Number of Projects	Total Awarded		
Transportation Alternatives Program (TAP)	10	\$2,313,740		
Safe Routes to School Program (SRTS)	2	\$172,383		
Recreational Trails Program (RTP)	2	\$131,000		
All Programs Total	14	\$2,617,123		



- ArkansasHighways.com
- ConnectingArkansasProgram.com
- Vimeo.com/AHTD
- IDriveArkansas.com
- Twitter.com @AHTD





